PUB-FR-444-2009

Wisconsin Department of Natural Resources Box 7921 Madison, WI 53707-7921

The Wisconsin Department of Natural Resources provides equal opportunity in its employment, programs, services, and functions under an Affirmative Action Plan. If you have any questions, please write to Equal Opportunity Office, Department of Interior, Washington, D.C. 20240.


This publication is available in alternative format (large print, Braille, audio tape. etc.) upon request. Please call (608) 267-7694 for more information.








N RECYCLED



A F Π D \leq IANU ⋗ T 0 R Ъ 0 R Ε S Η m R S \triangleright Z D 0 ۶ Z m R S \triangleright Ζ D 0 G G Ξ R S



Wisconsin's Forestry

Best Management Practices

For Invasive Species

TABLE OF CONTENTS

Preface	
Purpose and S	cope Statements
Chapter 1:	Introduction
Chapter 2:	Elements of Invasive Species Management
Chapter 3:	Management Planning19
Chapter 4:	Forest Stewardship
Chapter 5:	Forest Access
Chapter 6:	Reforestation and Revegetation
Chapter 7:	Wildlife Habitat Management
Chapter 8:	Fire Management
Chapter 9:	Transport of Woody Material55
Appendix A:	Brief Overview of Control Methods
Appendix B:	Regulations
Appendix C:	Resources
Appendix D:	Financial Assistance for Controlling Invasives
Appendix E:	References
Appendix F:	Glossary
Appendix G:	Species Lists/Factsheets for Highly Damaging Invasive Species
Appendix H:	Species Recommended for Revegetation
Appendix I:	Working List of Terrestrial Invasive Plant Species
Appendix J:	List of BMPs
Credits and Ac	knowledgements
Contributors.	

PREFACE

In 2002, the Wisconsin Council on Forestry—comprising representatives of private and public forestry professionals, timber and forest product industries, conservation organizations, forestry schools and other interested groups—was created by state statute to advise the Governor, Legislature, the Wisconsin Department of Natural Resources (Wisconsin DNR) and other State agencies on issues affecting forests in the state. In 2004, the Council sponsored the Governor's Conference on Forestry. The 64 participants who attended these discussions, again, representing a range of interested groups, concluded that *"invasive exotic* [non-native] *species may present the greatest threat to the long-term health and sustainability of Wisconsin's forests*" and reached *"a clear consensus on the need for voluntary forestry / invasive best management practices and a commitment to a partnership-based process for creating them.*." In response, the Council created the Forest Invasives Leadership Team to help guide these efforts.



WISCONSIN COUNCIL ON FORESTRY

Jim Doyle, Governor

Reply to: P.O. Box 7921 Madison, WI 53707-7921 Office: 608/261-7599 Fax: 608/266-6983 E-mail: fred.soubajr@newpage.com

Frederic Souba, Jr. Chairman Wisconsin Rapids

Marv Jean Huston

Vice Chair

Jeffrey Stier

Michael Bolton

Dennis Brown

Rhinelander

Trov Brown

Leon Church

Paul DeLong

James Heerev

Jeanne Higgins

James Hoppe

William Horvath Stevens Point

Rep. Mary Hubler

Sen. Bob Jauch

Kenneth Ottman

Robert Rogers

Jane Severt

Sen. Kathleen Vinehout

Tomahawk

Rhinelander

Rice Lake

Milwaukee

Poplar

Custe

Alma

New Auburn

Rep. Donald Friske

Appleton

Fred Clark

Baraboo

Madisor

Merrill

Phillips

Antigo

Secretary

Madison

Menasha

Madison

Dear Forestry Practitioner:

February 3, 2009

On behalf of the Wisconsin Council on Forestry, I encourage you to consider how our Wisconsin Forestry Community can work together to address the threat of invasive species in Wisconsin's forests. Your work as a forestry practitioner can be a key part of addressing this challenge.

The Best Management Practices (BMPs) identified in this manual are our best attempt to identify effective and realistic practices that we can integrate into routine forestry activities to limit the impact of invasive species. By taking reasonable precautions today, we can help protect the productivity of Wisconsin's forests and our forest economy for the future.

A 14-member Council on Forestry Advisory Committee and support staff from Wisconsin DNR Division of Forestry worked from January 2006 until February 2009 to develop this manual and these practices. We have learned in that time that determining appropriate action in response to the large number of current and potential invasive species that threaten our forests involves complex decisions that are context dependant. For that reason we stress that practitioners applying BMPs need to be allowed a great deal of latitude to select strategies and responses appropriate for their circumstances.

Unlike Wisconsin's Forestry Best Management Practices for Water Quality, which prescribes a fairly uniform and measurable set of statewide practices, Wisconsin's Forestry Best Management Practices for Invasive Species recognizes a wide range of possible response options to any invasive species situation. Response options will need to recognize the degree of threat posed by an invasive species, the objectives of the landowner, the resources available for additional management activities, and the costs that will be borne by forest practitioners of adopting Best Management Practices.

The Advisory Committee stresses the fact that the primary costs of adopting Wisconsin's Forestry Best Management Practices for Invasive Species will be borne by landowners and loggers and forest practitioners who make their living in the forest. We encourage 3rd party auditors or others who may look to adopt or reference these voluntary practices to recognize the need for setting reasonable expectations and realistic goals for practitioners. It is our hope that everyone involved in forestry from foresters, landowners, loggers, and purchasers of raw products, will help share the responsibility to protect our forests from invasive species and ensure the jobs and benefits of our forests remain as strong tomorrow as they are today.

Sincerely.

Frederic Souba, Jr. Chair, Wisconsin Council on Forestry

PURPOSE AND SCOPE STATEMENTS

Purpose

Forest invasive species can pose a threat to forest ecosystems and forest productivity. Foresters, landowners, and loggers can play important roles in slowing the spread of invasive species. This manual describes practices to aid in those roles. The goal is to provide practices that reduce the impact of invasive species.

Scope

The Best Management Practice (BMP) statements in this manual are intended to apply to forest stewardship activities. The use of this manual is voluntary and non-regulatory and is intended to help foresters, landowners, and loggers make the most efficient use of limited resources to combat invasive species.

How will this be implemented?

The BMPs in this document cover a wide variety of situations. Practitioners who develop management plans, prescriptions, and timber sale documents (including contract language) are encouraged to identify specific BMPs within this manual that address their circumstance. Some landowners or managers will have more resources than others; landowner goals and objectives will vary; therefore the scale and intensity of implementation for each BMP may vary with individual situations.

Who is this for?

Foresters, landowners, and loggers can play important roles in slowing the spread of invasive species, and they may all play different roles in different circumstances. Practitioners should also clarify who has the primary responsibility to implement BMPs.

To what extent should this be implemented?

Initially, we expect these BMPs to apply to a short list of priority invasive species in forested landscapes. As awareness grows, the understanding of invasive species will increase along with the capacity of forest practitioners to address these concerns.

When will it be implemented?

Effective implementation of BMPs will be a process of continuous learning. Over time, training programs for foresters, landowners, and loggers will be necessary to ensure a successful BMP effort.

A priority list of invasive plants in forested landscapes:

	Common Name	Scientific Name	Habitat
1.	garlic mustard	Alliaria petiolata	forest
2.	Japanese barberry	Berberis thunbergii	forest
3.	thistles—musk, bull, European marsh, Canada	Carduus nutans, Cirsium arvense, C. palustre, C. vulgare	open, wetland
4.	oriental bittersweet	Celastrus orbiculatus	forest
5.	spotted knapweed	Centurea biebersteinii	open
6.	crown vetch	Coronilla varia	open
7.	Russian and autumn olive	Elaeagnus angustifolia, E. umbellata	forest, open
8.	leafy spurge	Euphorbia esula	open
9.	dame's rocket	Hesperis matronalis	forest
10.	Japanese honeysuckle	Lonicera japonica	forest, open
11.	bush honeysuckles— Morrow's,Tartarian, bella	Lonicera morrowii, L. tatarica, L. x bella	forest, open
12.	bird's foot trefoil	Lotus comiculatus	open
13.	wild parsnip	Pastinaca sativa	open
14.	reed canary grass	Phalaris arundinacea	forest, open, wetland
15.	Japanese knotweed	Polygonum cuspidatum	forest, open, wetland
16.	buckthoms— common and glossy	Rhamnus cathartica, R. frangula (Frangula alnus)	forest, open, wetland
17.	black locust	Robinia pseudoacacia	forest, open
18.	multiflora rose	Rosa multiflora	forest
19.	common tansy	Tanacetum vulgare	open
20.	Japanese hedgeparsley	Torilis japonica	forest

Footnote: This list may be updated as new invasive species appear in Wisconsin. For factsheets on these species with information on identification and general control methods see Appendix G at http://council.wisconsinforestry.org/. For a more complete working list of terrestrial invasive plant species found in forested landscapes in Wisconsin see Appendix I at http://council.wisconsinforestry.org/. For a more complete working list of

A priority list of invasive insects in forested landscapes:

	Common Name	Scientific Name
1.	hemlock woolly adelgid	Adelges tsugae
2.	emerald ash borer	Agrilus planipennis
3.	Asian longhorned beetle	Anoplophora glabripennis
4.	European gypsy moth	Lymantria dispar
5.	sirex woodwasp	Sirex noctilio
6.	conifer bark beetles	Various species

Footnote: This list may be updated as new invasive species appear in Wisconsin. For factsheets on these species with information on identification and general control methods see Appendix G at http://council.wisconsinforestry.org/.

A priority list of invasive diseases in forested landscapes:

	Disease Name	Scientific Name of Pathogen
1.	oak wilt	Ceratocystis fagacearum
2.	white pine blister rust	Cronartium ribicola
3.	annosum root rot	Heterobasicion annosum
4.	beech bark disease	<i>Cryptococcus fagisuga</i> (scale) <i>, Neonectria ditissima</i> (syn. <i>Nectria galligen</i> a) and <i>Neonectria faginata</i> (syn. <i>Nectria coccinea var. faginata</i>)
5.	butternut canker	Sirococcus clavigignenti-juglandacearum

Footnote: This list may be updated as new invasive species appear in Wisconsin. For factsheets on these species with information on identification and general control methods see Appendix G at http://council.wisconsinforestry.org/.


INVASIVE DISEASES:

THE TERM "INVASIVE DISEASE" IS USED THROUGHOUT THIS DOCUMENT. ALTHOUGH DISEASES THEMSELVES ARE NOT TECHNICALLY INVASIVE, THE PATHOGENS THAT CAUSE PLANT DISEASES (INCLUDING BUT NOT LIMITED TO FUNGI, BACTERIA, VIRUSES AND PHYTOPLASMAS) CAN BE INVASIVE WHEN THEY INFECT A SUSCEPTIBLE HOST AND CONDITIONS ARE FAVORABLE FOR DISEASE TO DEVELOP.

Beyond the Scope

There are additional needs in invasive species management that are beyond the scope of this manual. These needs are being addressed by complementary efforts that focus on additional vectors and broader scales which are not fully covered in this manual. These include additional Wisconsin Council on Forestry efforts to develop BMPs for invasive species that address recreation, urban forestry and transportation and utility rights-of-way; regulatory programs at regional or national scales including quarantine and port-of-entry regulations that address movement of invasive species and infested material into and within the US; and federal agency actions to strengthen inspection and management.





What are invasive species?

Non-native plants, animals, and microorganisms found outside of their natural range can become invasive. While many of these are harmless because they do not reproduce or spread in their new surroundings, other non-native species are considered invasive if they can cause harm to the economy, ecology or human health of the new environment. These species thrive in new areas because they establish relatively quickly, tolerate a wide range of conditions, are easily dispersed, and are no longer limited by the diseases, predators, and parasites that kept their populations in check in their native range.

Some non-native species have been introduced intentionally for a variety of reasons, including for food (e.g., agriculture crops and livestock), erosion control (e.g., reed canary grass), gardening (e.g., Japanese barberry, purple loosestrife), shade trees (e.g., Norway maple), sport fishing (e.g., earthworms, carp, brown trout, rainbow trout, salmon), and game animals (e.g., ring-necked pheasant). Increases in international trade are resulting in an increasing rate of unintentional introductions of invasive species to forests in eastern North America. These include the hemlock woolly adelgid, an Asian scale insect, which has spread from Virginia to Maine and Georgia during the last 50 years, and beech bark disease, now spreading through the Upper and Lower Peninsulas of Michigan, which occurs when either of two species of fungi infest American beech following the invasion by an Asian scale insect.

Invasive species are now widespread across an increasing number of acres in the United States, posing threats to habitats and economies in areas as diverse as agriculture, forestry, livestock, fisheries, and recreation. Invasive species have spread to a wide range of ecosystems and now rank just behind habitat loss as the leading cause of rare species declines (Wilcove et al. 1998). Local, state, tribal, and national governments; public agencies; nonprofit organizations; private corporations; and individual landowners have begun to recognize the invasive species threat and are taking steps to address the problem.

One of the most difficult aspects of managing invasive species is that they are usually widespread before they are recognized as harmful. Some species, like small insects or fungi, are so inconspicuous that populations go unnoticed for many years after introduction. Others species are non-invasive at first, but become invasive later due to adaptation, because wildlife begin to spread

INTRODUCTION



Invasive plants are still propagated and sold.

Invasive diseases:

The term "invasive disease" is used throughout this document. Although diseases themselves are not technically invasive, the pathogens that cause plant diseases (including but not limited to fungi, bacteria, viruses and phytoplasmas) can be invasive when they infect a susceptible host and conditions are favorable for disease to develop.

INTRODUCTION

them (e.g., multiflora rose), or because population sizes reach the point where exponential growth allows them to increase rapidly.

Figure 1 illustrates this problem using a hypothetical population with a growth rate of 1.5x each generation. For the first 30 generations population growth is barely detectable; this is called the lag phase. After that, the species reaches a population threshold that allows for a rapid increase in the next ten generations - the exponential growth phase. Often a species is not recognized as invasive until it reaches the exponential phase, but by this point control is very difficult and eradication usually impossible. Gaining an advantage in controlling such species may require taking action during the lag phase, rather than assuming that these species will not become invasive in the future. Recognizing invasive characteristics and taking action early in the invasion process will make control efforts more effective and less costly.

Figure 1:

Population growth curve, illustrating the lag and exponential phases for a hypothetical population with a growth rate of 1.5x each generation. Population growth rates vary by species. A species with a growth rate higher than 1.5x (e.g., musk thistle, at 2.2x (Shea and Kelly 2004)) would have a shorter lag phase, and one with a lower growth rate (e.g., spotted knapweed, at 1.17x (Emery and Gross 2005)) would have a longer lag phase.

8

16000 Exponential phase 12000 Exponential phase 4000 Lag phase 1 3 5 7 9 11 13 15 17 19 21 23 25 27 29 31 33 35 37 39 Number of generations Growth rate 1.5

What impact have invasive species had on forestry?

Invasive insects and diseases have had a significant, negative impact on several commercially important tree species resulting in widespread mortality in some and a reduction in growth in others. Examples include the American chestnut (*Castanea dentata*), once one of the most abundant tree species in eastern U.S. hardwood forests and one of high economic importance. In the late 1800s, chestnut blight (a fungus) was accidentally introduced on nursery stock from Asia, and within 40 years, few chestnut trees remained. Although chestnut trees re-sprouted, the blight continues to attack the sprouts, preventing the tree from regaining its former status.

American elm (*Ulmus americana*) was once a major component of hardwood forests across the eastern half of the United States and a popular street tree in the eastern U.S. until the 1930s when an Asian fungus was introduced on European logs. The disease was spread by two beetle species, one European and one native, and by 1980 had killed the majority of elm trees.

Gypsy moth (*Lymantria dispar*), originally from Europe, Asia, and North Africa, was accidentally released in Massachusetts in 1867 in a failed attempt to raise a hardy silkworm. The larvae now defoliate approximately one million acres of oak and aspen forest annually from Maine to Virginia, and west to Wisconsin. While gypsy moth has not caused significant mortality, it is an additional stressor that slows growth and often contributes to mortality in trees that have been weakened by previous defoliation, or other stressors such as drought.



Oak defoliated by gypsy moth.

Invasive shrubs are among the most common invasive species in the Midwest. European buckthorns (*Rhamnus spp.*) spread aggressively once they are introduced and have been shown to alter soil ecology, making control and restoration of infested sites difficult (Heneghan et al. 2006). They form dense thickets that negatively impact the establishment of tree seedlings and make accessing infested sites difficult (Frappier et al. 2003, 2004). Nonnative honeysuckles (*Lonicera spp.*) also spread rapidly and grow in dense thickets. Honeysuckle infestation reduces species richness and density in forest herbaceous communities and negatively impacts tree seedling establishment (Woods 1993, Hutchinson and Vankat 1997, Collier et al. 2002).

Other invasive species that attack trees include fungal diseases of white pine and butternut and an insect that periodically defoliates tamarack. These pests are among many that are now present in Lake States forests, and more are arriving.

Impacts on tree regeneration, growth, and longevity

Some invasive species may impact forestry directly by reducing tree regeneration, growth, and longevity. For example, researchers have documented a reduction in the abundance, density, and richness of tree seedlings in areas infested with non-native honeysuckles (Gorchov and

INTRODUCTION



Note the lack of tree seedlings and saplings in this garlic mustard-infested forest.

Trissell 2003, Collier et al. 2002, Hutchinson and Vankat 1997, Woods 1993). The invasive plant garlic mustard (*Alliaria petiolata*) appears to suppress tree regeneration by disrupting beneficial associations between tree seedling roots and fungi (mycorrhizal associations), which may help explain its ability to invade undisturbed sites (Stinson et al. 2006). There is also evidence that other invasive species such as common buckthorn (*Rhamnus cathartica*) and non-native earthworms alter the chemistry of forest soils and consequently impact tree regeneration and growth (Bohlen et al. 2004, Heneghan et al. 2004, 2006).

Invasive vines such as Oriental bittersweet (*Celastrus orbiculatus*) can reduce the growth and longevity of desirable trees by shading the canopy, girdling branches and stems, and toppling them with their weight.

Invasive species may alter forest stewardship

Depending on the invasive species present, its abundance, site conditions, and other factors, a landowner's forest stewardship objectives may be affected. For example, emerald ash borer (EAB), an Asian wood-boring beetle that attacks ash trees, was found in Michigan in 2002. By fall 2008, it was found in 10 additional states, including Wisconsin. (For an up-to-date map showing EAB distribution go to www.emeraldashborer.info and click on 'Where is EAB'.) The borer has had a significant impact, causing mortality and the need for removal of non-infected ash to aid in slowing the spread. The borer is expected to spread throughout forested lands in Wisconsin, threatening all ash species. Consequently, forest composition objectives that include ash species are being revised. This is an extreme example of how the arrival of an invasive species can alter management plans.

Forestry practices can influence the spread of invasive species

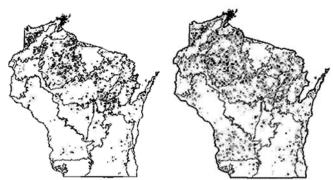
Forest stewardship activities can create site conditions suitable for many opportunistic invasive species. These conditions can occur through site disturbance that exposes soil and creates a seedbed for invasive plants, or by releasing invasive species that are already present. Forest stewardship activities may also increase the likelihood of invasive propagules being accidentally introduced to a site.

What can foresters, landowners, and loggers do about invasive species?

- **Prevention** An awareness of invasive species and an understanding of their mode of invasion are important aspects of planning.
- **Early Detection and Rapid Response** Detecting new populations early and responding rapidly increases the likelihood of successful control while keeping costs down.
- **Control** In many cases an invasive species may be too widespread and abundant to eradicate. In those cases, it may be cost-effective to slow the spread of the species through integrated control and management planning.
- **Monitoring** The periodic inspection of target areas–travel corridors, access points, post-activity areas, areas with previously treated infestations–can lead to earlier detection and more successful treatment in the long run.
- **Restoration** Invasive species are more likely to colonize sites that have been disturbed. The earlier a land manager can return the land to desirable vegetation, or find ways to minimize site disturbance, the less vulnerable a site will be to invasion.

Propagule (prŏp' a gyool) Any reproductive structure or part of an organism that can grow independently of its parent source. In plants, this may be a fruit, seed, bud. tuber. root. stem with rooting structures, or shoot. In forest insects, this may be an egg, larva, pupa or adult. In forest diseases, this may be a spore, mycelial fragment (similar to roots), or a fruiting body.

(Left) Black ash distribution and (**Right**) white and green ash distribution in WI based on 1996 Forest Inventory Analysis data. <u>http://dnr.wi.gov/forestry/</u>fh/ash/eab-impact.htm



INTRODUCTION

How to use this Manual

This Manual provides Best Management Practices (BMPs) to aid in the management and control of invasive plants, insects, and diseases in Wisconsin forests. In addition to the specific BMPs, the document contains information to help the user work through a process of assessing the threats posed by invasive species, in order to plan and implement a management strategy.

The Manual is structured as in the following example:

BMP STATEMENT: INVASIVE SPECIES BMPS ARE IN BOLD FONT AND ARE SET OFF FROM THE BODY OF THE DOCUMENT. THESE STATEMENTS ARE INTENDED TO DESCRIBE VOLUNTARY PRACTICES THAT MAY REDUCE THE IMPACT OF INVASIVE SPECIES.

- a. BMP Considerations are listed below the BMP Statement.
- b. BMP Considerations were written to give more information about why the BMP is important.
- c. BMP Considerations introduce items that could be used to address the BMP; they do not apply to every species or situation, and the user does not necessarily have to follow them to address the BMP (i.e., they are optional).
- d. BMP Considerations may include details, suggestions, examples, and issues to consider about invasive species and applying the BMP.



A plant icon is used to identify BMP Statements or Considerations that apply to plants.



An insect icon is used to identify BMP Statements or Considerations that apply to invasive insects.



A microbe icon is used to identify BMP Statements or Considerations that apply to diseases (illustration from forestpathology.org).

If the BMP applies generally to all invasive species covered by this Manual, no icon is used.



Wisconsin's Forestry BEST MANAGEMENT PRACTICES For Invasive Species

Elements of Invasive Species Management

• PREVENTION	13
• EARLY DETECTION & RAPID RESPONSE	14
• CONTROL	14
• SLOWING THE SPREAD OF INVASIVE SPECIES	15
• REDUCING IMPACTS	16
• MONITORING	16
RESTORATION	17

Invasive species management programs across the country have widely incorporated several common elements (see headings below). These elements serve as the guiding principles of the *National Invasive Species Management Plan* (National Invasive Species Council 2001, 2008) and form the basis for the USDA-Forest Service Invasive Species Program (USDA-Forest Service 2001).

These elements can help guide or inform landowners and land managers who are concerned about invasive species on their land.

Prevention

An effective, economical, and ecologically sound approach to managing invasive species is to prevent their introduction in the first place. This manual addresses practices that attempt to limit the introduction of invasive species to a site or stand. Other efforts beyond the scope of this manual are aimed at preventing species introduction into the U.S. or the state.

Landowners and land managers have limited resources to manage invasive species. Once a population becomes established, management can be expensive and, in many cases, eradication may be impossible. While it is still necessary to attempt to control the spread of established populations into non-infested areas, resources might be spent more efficiently on proactive management that focuses on prevention and early detection of new invasions.

Elements of invasive species prevention planning can include:

- Education and identification training
- Preventing the introduction of seeds/eggs/organisms into an area
- Early detection and eradication of small populations of invasive species
- Minimizing disturbance of desirable vegetation
- Building and maintaining healthy communities of native species to compete with invasive species
- Periodic inspection of high-risk areas such as access points, transportation corridors and disturbed or bare ground
- Managing stand density and growing conditions in forested stands

2

2

Even the best prevention efforts cannot stop all introductions. Early detection of incipient invasions and quick, coordinated responses are needed to eradicate or contain invasive species before they become too widespread and control becomes technically and/or financially impossible. Populations that are not addressed early may require costly ongoing control efforts.

ELEMENTS OF INVASIVE

MANAGEMENT

SPECIES

 National Invasive
 Species Management Plan, 2001

- Revegetating disturbed sites with desirable plants; where natives species are lacking
- Periodically evaluating the effectiveness of prevention planning

When planning projects that will disturb vegetation, it would be beneficial for landowners and land managers to consider invasive species management as a part of project decisions. Learn to recognize invasive plants, insects, and symptoms of disease, and consider how to rebuild or maintain healthy plant communities that will effectively compete with invasive species after the disturbance. Identify prevention practices and management needs at the onset of project planning.

Early Detection & Rapid Response

It is widely agreed that exclusion is the most effective approach to the problem of invasive species. However, there is a similar consensus that in the current climate of trade and travel, more introductions are inevitable. Because the chances for eradication or control are greatest immediately after introduction, early detection and rapid response will be an important part of managing invasive species (Worall 2002).

Early detection, as applied to invasive species, is a comprehensive, integrated system of active or passive surveillance to find new populations of invasive species as early as possible, when eradication and control are still feasible and less costly. It may be targeted at: a) areas where introductions are likely such as access points and travel corridors, b) areas with high ecological value where impacts are likely to be significant, and c) vulnerable habitats or recently disturbed areas (Worall 2002).

Rapid response is a systematic effort to eradicate, control, or contain invasive species while the infestation is still localized. It may be implemented in response to new introductions or to isolated infestations of a previously established species. Preliminary assessment and subsequent monitoring may be part of the response. It is most effective when based on a plan organized in advance so that the response is rapid and efficient (Worall 2002).

Control

The site level eradication of some invasive populations is an attainable goal especially if new introductions are detected early. However, eradication may not be feasible when populations are large and pervasive. When limited resources or the degree of infestation preclude eradication, a more realistic management goal is to control the unwanted species by reducing their density and abundance to a level which, ideally, does not compromise the integrity of the ecosystem and allows native species to thrive. Control programs are usually ongoing and can include manual, mechanical, chemical, biological, and cultural components. Landowners and land managers should evaluate their site, the life cycle characteristics of the invasive species, and the best available science to determine which control method or combination of methods will be most effective and economical.

Employing a combination of prevention and control measures, e.g. pulling, cutting, targeted pesticide use, biological controls, and native species reintroduction, is an effective way for landowners and land managers to manage invasive species. This approach is often referred to as integrated pest management (IPM). In the forest context, IPM can be defined as the maintenance of destructive agents (plants, insects, and diseases) at tolerable levels by the planned use of a variety of preventive, suppressive, or regulatory tactics and strategies that are ecologically and economically efficient and socially acceptable.

Where eradication of the invasive species is not realistic, control strategies must strike a balance between ecological impacts of allowing invasive species to spread and the economic realities of control measures. Not all control methods are practical, effective, economically feasible, or environmentally sound for application in forests. In forestry, control programs should be integrated in ways that maximize management objectives, while minimizing negative environmental impacts. Furthermore, control practices continue to develop based on ongoing research. It's recommended that landowners and land managers consult most recent science or contact a public or private forester to determine appropriate control measures.

Slowing the Spread of Invasive Species

Slowing the spread of invasive species, also known as containment, refers to the process or goal of containing an infestation within a defined geographical area. Where eradication is not feasible, containment to a defined area can be very effective at slowing the regional spread of an invasive species. Preventative measures and the early detection of new infestations spreading from a defined containment area are significant components in slowing the spread of invasive species. Steps must be taken to prevent spread and new infestations must be located early so control measures can



Girdled ash detection tree for emerald ash borer.



ELEMENTS OF INVASIVE

MANAGEMENT

SPECIES

be implemented quickly. Steps in a containment program may include inventory and prioritization of populations for treatment, restricting activities in certain areas or to certain times of year, minimizing travel through infested areas, inspecting clothing and equipment to minimize species transport, and locating and controlling new infestations promptly.

Reducing Impacts

If eradication, control, and containment methods fail to manage an infestation, the final option is to reduce the impact of invasive species on native species and the ecosystem. At this level the focus shifts from managing invasive species populations, to managing native species. Methods for reducing the impact of well-established and widespread invasive species on native systems can include: focusing control efforts to allow forest regeneration, translocating sensitive species to areas unaffected by the invasion, and manipulation of forest structure and composition, such as planting different species to fill gaps created by ash trees that could potentially be killed by emerald ash borer.

Monitoring

Monitoring is the periodic inspection of post-activity sites to detect new invasions and evaluate the success of pest management plans and control measures. These inspections can be integrated with other forest activities such as reforestation surveys. The early detection of new infestations will make control measures more effective and may reduce costs. Monitoring will also indicate if control programs are effective.

Monitoring can be an informal process, or it can be highly formal. Most landowners and land managers will not need complex monitoring programs; monitoring should be kept as simple as possible to meet invasive species management objectives. A simple monitoring program will ensure that target areas are monitored, that information is useful, and may keep long-term control costs down by ensuring that new infestations are detected early. Landowners and land managers can simplify monitoring efforts by setting priorities, including identifying specific areas to visit and using a list of prioritized invasive species they are likely to encounter (Colorado Natural Areas Program 2000). Target areas can include areas that are susceptible to invasion, such as transportation corridors and recently disturbed areas, and/or previous infestations that have undergone control measures. Periodic visits to these areas will allow landowners and land managers to detect new invasions and assess the success of their control efforts.

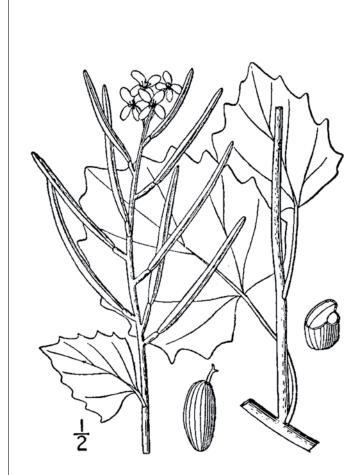
Restoration

Ecological restoration is the process of assisting the recovery of an ecosystem that has been degraded, damaged, or destroyed (Society for Ecological Restoration 2004). Frequently, the ecosystem that requires restoration has been altered either by natural occurrences like wildfire, floods, or storms, or as the result of human activities, including the intentional or unintentional introduction of invasive species. In the simplest circumstances, restoration can consist of removing or modifying a specific disturbance, thereby allowing ecological processes to recover. In other circumstances, restoration may also require the deliberate reintroduction of native species that have been lost and the elimination or control of harmful, invasive non-native species to the extent possible (Smith 2005). Restoring native plant communities to a site that has been cleared of invasives may reduce the risk of future invasions and in the long run the need for active control.



Reed canary grass infestation in bottomland forest.





Garlic mustard.

Wisconsin's Forestry BEST MANAGEMENT PRACTICES For Invasive Species

Management Planning

•	PROPERTY PLANNING	19
•	ACTIVITY PLANNING	20

Chapter 2 Elements of Invasive Species Management

Best Management Practices

- ן ו
- **BMP 3.1:** Include a strategy for managing invasive species.
- **BMP 3.2:** Prior to implementing management activities, scout for and locate invasive species infestations, consistent with the scale and intensity of operations.
- BMP 3.3: Consider the need for action based on:
 1) the degree of invasiveness; 2) severity of the current infestation; 3) amount of additional habitat or hosts at risk for invasion; 4) potential impacts; and, 5) feasibility of control with available methods and resources.
- **BMP 3.4:** Plan management activities to limit the potential for the introduction and spread of invasive species.
- **BMP 3.5:** Plan for post-activity management of highly damaging invasive species.

Property Planning

Property planning is a conceptual process that can be done for any property. Planning can consist of ideas and approaches that are never committed to paper, or can result in a detailed written document. Written plans are commonly used for larger properties that have more than one stand or management unit. They are required on most public lands and on private properties managed under accreditation or tax law programs (e.g. Sustainable Forestry Initiative, Forest Stewardship Council, or the Managed Forest Law.)

Property planning is a good way to identify long-term goals. It allows landowners to consider their reasons for owning land, the potential of the land to support different forest types and wildlife species, current and potential threats, and options for sustainably managing the property. Written property plans also provide a record of a landowner's wishes. An evaluation of the invasive species threat and the ways to reduce the impact of invasive species are among the important considerations that go into any property planning.

The BMPs and guidance in this section are intended to help foresters, landowners, and loggers consider ways to reduce the likelihood of invasive species introductions, mitigate the effects of invasive species that may arrive despite their best efforts, and manage species that are already present.

Maps are an excellent addition to plans.

BMP 3.1: INCLUDE A STRATEGY FOR MANAGING INVASIVE SPECIES

Considerations:

An invasive species strategy includes some or all of the following elements, as appropriate:

- a. Preventative measures to limit introductions of invasive species to the property. (For examples see the section on Prevention in *Chapter 2: Elements of Invasive Species Management.*)
- b. Early detection of invasive species populations.
- c. An assessment of invasive species threats. The threat assessment considers the impact of invasive species on land management objectives and options for responding to these threats.
- d. Goals for controlling invasive species present on the property (e.g. slow spread, reduce abundance, eradicate).

MANAGEMENT PLANNING

ე ე

responsibility for activity planning will be with foresters. Where loggers are working independently with landowners. their responsibility to communicate and plan successful projects should include the considerations outlined in BMPs 3.2-3.5. Forestry and logging professionals should be prepared to recommend additional management practices where needed. Ultimately, it will be the responsibility of landowners to dedicate necessary resources to complete those practices.

Ideally, the primary

- e. Goals for reducing impacts of invasive species present on the property (e.g. reduce abundance of host species [for insects and diseases] or habitat [for plants], increase vegetative diversity, employ forest stewardship techniques that can be successful despite the presence of invasive species).
- f. Methods for managing invasive species (e.g. manual, mechanical, chemical, biological, and cultural).

Activity Planning

Once established, many invasive species can increase as a result of even well-intentioned management activities. In many cases, however, skillful execution of routine management activities can help minimize or even reduce the threat of some invasive species. An *activity*, for purposes of this chapter, may include timber harvesting, site preparation, reforestation, prescribed burning, non-commercial practices, or in short – any practice that brings people and equipment into the forest or related habitats.

Activity planning, in some form, may occur on properties of all sizes and all types of ownerships. Activity plans may be written documents on larger public properties or on properties subject to third-party certification. However, in many cases, activity planning is performed informally by foresters, loggers, and/or landowners and not committed to paper. Recognizing that planning for these activities is accomplished in a variety of ways, the goal of this chapter is to identify a set of steps and considerations that managers and loggers can utilize in their practice to prevent or minimize the threat of invasive species.

Scouting to identify current invasive species infestations or invasions, evaluating the invasive species threat, and understanding and properly applying options for modifying the practice to reduce the impact of invasive species are important components of activity planning.

BMP 3.2: PRIOR TO IMPLEMENTING MANAGEMENT ACTIVITIES, SCOUT FOR AND LOCATE INVASIVE SPECIES INFESTATIONS, CONSISTENT WITH THE SCALE AND INTENSITY OF OPERATIONS

Considerations:

Knowing which invasive species are present, and their location, is the first piece of information needed to evaluate threats. These are some steps to consider in scouting invasive species:

- a. Integrate scouting for invasive species into normal stand inventory and monitoring.
- b. The extent and intensity of scouting should be appropriate to the threat posed by invasive species in or likely to be in the area, and by the potential effect of the activities on the spread, release, or control of those species.
- c. Scouting can occur both within and around the activity area.
- d. Scouting for invasive plants should occur at likely introduction sites such as access points, landings, skid trails, recreational trails and campsites, and other disturbed areas.
- e. Scouting for invasive insects and diseases should also occur at high-priority introduction sites such as landings, campsites, new plantings, and stands of dead/dying/stressed trees.
- f. Scouting could also include conferring with forest health specialists or other resource managers to identify forest health threats or invasive plant, insect or disease infestations of concern in the area.

BMP 3.3: CONSIDER THE NEED FOR ACTION BASED ON: 1) THE DEGREE OF INVASIVENESS; 2) SEVERITY OF THE CURRENT INFESTATION; 3) AMOUNT OF ADDITIONAL HABITAT OR HOSTS AT RISK FOR INVASION; 4) POTENTIAL IMPACTS; AND, 5) FEASIBILITY OF CONTROL WITH AVAILABLE METHODS AND RESOURCES.

Considerations:

A threat assessment is the next planning step after scouting for and locating invasive species, consistent with the scale and intensity of operations. Threats to forests and forestry operations are considered, and options for managing invasive species are identified.

Scouting for invasives can be a part of normal stand inventory and monitoring.

.

a. Degree of invasiveness

 Some invasive species are able to invade habitats and hosts rapidly. Species that reproduce frequently and in high numbers, mature quickly, and have multiple ways of dispersing tend to be more invasive. These species often pose a greater immediate threat than those with less invasive tendencies.

b. Severity of the current infestation

 Areas with severe infestations will have a lower threat level than adjacent areas with little or no infestation. Project plans should minimize movement from infested to non-infested project areas.

c. Amount of additional habitat or hosts at risk

On properties where an invasive species is present in only part of the area, or its arrival is imminent, the threat level will be higher if there is additional suitable habitat (for plants), or host species (for insects and diseases) that can be invaded.

$d. \$ Impacts of invasive species on forest stewardship objectives

Some invasive species have relatively low impacts on forests because they cannot tolerate forested conditions (e.g. shade), or the damage they cause is at a low level or temporary/cyclic. It may not be important to manage species such as these. Other species are extremely damaging to forests and can have severe economic and ecological consequences.

e. Feasibility of control

 Controlling invasive species may be difficult and expensive. Consider control options and costs, as well as consequences and costs of not taking action. For species that do little damage, control may not be warranted. For large existing infestations, the level of effort required may be prohibitive. It is often more feasible to control small or intermediate infestations. For relatively small infestations of extremely damaging species, control is cost-effective in the long-term.

BMP 3.4: PLAN MANAGEMENT ACTIVITIES TO LIMIT THE POTENTIAL FOR THE INTRODUCTION AND SPREAD OF INVASIVE SPECIES.

$\underline{Considerations:}$

Activity planning may include developing budgets, schedules, or forest stewardship/ silvicultural prescriptions. The planning phase is the time to consider whether special precautions for invasive species are needed and how they will affect the planned activity. The following BMP Considerations are examples of possible ways to address the BMP Statement.

a. Timing

- Consider the need for invasive species control efforts, and determine whether planned control efforts should occur prior to, after, or concurrent with the activity.
- If pre-treatment of invasive species is warranted, postpone activity until the infestation can be treated. Effective pre-treatments sometimes need to occur one to two years prior to the activity.
- Consider practical seasonal timing options that minimize the risk of introducing or moving an invasive species.
- An option is to choose not to carry out an activity where spread of invasive species is likely to jeopardize long-term productivity.

b. Cleaning

- Cleaning of clothing, footwear, and equipment may limit the introduction and spread of invasive species; make prior arrangements for any cleaning that may be included with the activity. Consider the risks different types of equipment pose to introducing/spreading invasive species.
- c. Boundaries
 - Set up activity boundaries to exclude areas infested with invasive species that could be moved by equipment and forest workers.



clean off boots.

ן ו

d. Scheduling

 Consider options for the sequence of operations within the activity area and, where feasible, plan to enter areas infested with invasive species last.

e. Ground disturbance

- Avoiding ground disturbance is one of the best prevention methods, but it is not always possible when carrying out forestry activities. However, one can plan to minimize soil disturbance.
- Consider the impacts of different types of equipment and, where feasible, plan to use equipment that minimizes soil and vegetation disturbance.
- Retain native vegetation in and around the activity area to the greatest extent possible.

f. Forest structure

- Increased sunlight may create favorable conditions for some invasive plants. Forestry activities typically lead to forest canopy manipulation. However, where consistent with project objectives, activities may be planned to allow for the maximum retention of canopy cover and understory structure, in order to suppress or limit the establishment and growth of shade intolerant invasives.
- Impacts of some forest insects and diseases can be mitigated through silvicultural prescriptions that increase tree vigor or change stand composition. Consider silvicultural treatments when they are known to be an effective strategy against these species.
- Consider the potential of the activity itself to achieve control of invasive species (e.g. prescribed burning or logging with modifications to remove and treat dense invasive shrub layers). If feasible, incorporate control treatments into the activity plan.

g. Transport

- Plan for a transportation system in the activity area that limits travel through areas infested with invasive species. Limit the transportation system to the minimum needed to meet project objectives.
 - Consider transport of products away from the activity area and limit the ways that invasive species in the activity area could move off-site. (See also *Chapter 9: Transport of Woody Materials.*)



Glossy buckthorn exploded on this aspen site after a harvest.

BMP 3.5: PLAN FOR POST-ACTIVITY MANAGEMENT OF HIGHLY DAMAGING INVASIVE SPECIES.

Considerations:

After the activity is completed, it may be necessary to monitor for invasive species and follow up with treatments.

a. Plan ahead to obtain resources for

- Monitoring the site following a management activity, checking for new infestations of invasive species, or the spread of existing populations.
- Managing existing populations of invasive species.
- Reforestation, revegetation, and/or restoration may be necessary depending on site conditions.



Tartarian honeysuckle.

Wisconsin's Forestry **BEST MANAGEMENT PRACTICES** For Invasive Species

Forest Stewardship

)	PRIOR TO	ACTIVITIES	 	 	 27

• DURING ACTIVITIES...

Best Management Practices

- **BMP 4.1:** Provide training in identification of locally known invasive plants and pests to forest workers.
- **BMP 4.2:** If pre- or post-activity control treatments are planned, ensure that they are applied within the appropriate time window.
- **BMP 4.3:** Consider the likely response of invasive species or target species when prescribing activities that result in soil disturbance or increased sunlight.
- **BMP 4.4:** Prior to moving equipment onto and off of an activity area, scrape or brush soil and debris from exterior surfaces, to the extent practical, to minimize the risk of transporting propagules.
- **BMP 4.5:** Take steps to minimize the movement of invasive plants, insects, and diseases to non-infested areas, during forest stewardship activities.
- **BMP 4.6:** Take reasonable steps to avoid traveling through or working in small, isolated, populations of invasives during forest stewardship activities.

Forest stewardship activities are practices conducted in forests that represent long-term investments to produce a certain kind, or quality, of forest product. Forest stewardship includes timber harvesting and cultural practices.

Timber harvesting refers to the felling, skidding, on-site processing, and loading of raw products onto trucks. Harvesting usually provides an economic return, but is also an important tool foresters use to meet forest stewardship goals and objectives. Limiting the spread of invasive species can be an important consideration in timber harvest areas.

Cultural practices include site preparation, planting, pruning, and tending. These activities often lack an immediate economic return.

Site preparation is the creation of a favorable growing environment for tree seeds or seedlings. It is used to reduce competition from other vegetation. Site preparation can be accomplished by mechanical and/or chemical means and, occasionally, by prescribed burning. Often, an area disturbed for site preparation is conducive to the germination and establishment of invasive plants.

Pruning is the removal of a tree's side branches or multiple leaders. This wounding can attract certain insects, and they may carry diseases to the site.

Tending activities occur during the time period between stand origin and final harvest and may include improvement cutting, thinning, or pre-commercial release. These treatments remove undesirable trees, trees that are too crowded, or trees that have overtopped other, more desirable young trees. Tending activities generally occur as part of a timber harvest, but they can occur at other times as separate activities.

See *Chapter 3: Management Planning* for information on how to develop an Invasive Species Strategy for the site.

Whenever possible, and consistent with project scale and objectives, integrate the management of invasive species into standard silvicultural practices and regular work activities. When workers and equipment are already in the woods, they may have the capability to selectively remove invasive tree and shrub species or infected or susceptible trees.

Prior to activities:

BMP 4.1: PROVIDE TRAINING IN IDENTIFICATION OF LOCALLY KNOWN INVASIVE PLANTS AND PESTS TO FOREST WORKERS. Buckthorn resprouts and seedlings in a stand of pine.

FOREST STEWARDSHIP

FOREST STEWARDSHIP

BMP 4.2: IF PRE- OR POST-ACTIVITY CONTROL TREATMENTS ARE PLANNED, ENSURE THAT THEY ARE APPLIED WITHIN THE APPROPRIATE TIME WINDOW.

Considerations:

- a. Consider life history of target invasive species in relation to timing of control methods and harvest. (See Figure 2 in Chapter 4 and Appendix G at http://council. wisconsinforestry.org/.)
- b. Allow enough time for control prior to activity; this may require a delayed harvest.
- c. Allow time and resources for post-activity follow-up control measures, due to persistent seedbank and resprouting.
- d. Consider scheduling harvest during time periods when trees are at a low risk of infection by disease and insects following wounding.
- e. Consider the importance of timely removal of harvested material.
- f. Since landowners and foresters are typically the individuals creating activity plans, they would be responsible for pre- or post-activity invasive species treatments.
- BMP 4.3: CONSIDER THE LIKELY RESPONSE OF INVASIVE SPECIES OR TARGET SPECIES WHEN PRESCRIBING ACTIVITIES THAT RESULT IN SOIL DISTURBANCE OR INCREASED SUNLIGHT.

Considerations for soil disturbance:

- a. Ground disturbance can uproot existing vegetation and expose soil, creating a seedbed where invasive plants may become established or expand their numbers. This may result in overwhelming competition for native vegetation and desirable trees.
- b. Before conducting scarification, roller chopping, tilling, installing plow lines for prescribed burning, or other activities that expose soil, consider the invasive plant species present on the site and the potential for other species to arrive. If there is a seedbank of invasive plants, or if seed-producing individuals are nearby, control measures may be warranted.
- c. If soil disturbance is necessary to aid in germination and establishment of some tree seedlings, it should not extend beyond the area where regeneration is desired.

- d. Soil disturbance may be used as an invasive species control strategy in infested areas by depleting the seedbank and employing aggressive follow-up control measures.
- e. After a soil disturbance activity, encourage prompt regeneration of new trees or other desirable vegetation to rapidly close the time window during which conditions are favorable for invasive plant establishment.
- f. Retain native vegetation in and around the activity area to the extent possible.
- g. Inspecting areas at highest risk of invasion following soil disturbance activities may help to detect new invasions.

Considerations for canopy manipulation:

- h. Achieving forest stewardship objectives often requires opening the canopy; however, many invasive plants are stimulated when additional light becomes available. Maintaining shade may keep these species from expanding to a point where they out-compete native trees and other vegetation.
- i. Consider conducting control treatments in advance of opening the canopy to reduce the impacts of invasive plant species that are present on-site or that hold potential for invasion.
- j. To limit loss of site productivity due to invasive plants, consider alternatives to complete and rapid canopy opening such as selection harvests spread over several years (resulting in more gradual canopy opening). Consider deferring canopy opening altogether in a heavily infested or vulnerable area.
- k. Canopy opening, sometimes combined with soil disturbance, may be used as an invasive species control strategy in infested areas by depleting the seedbank and employing aggressive follow-up control measures.
- 1. After a canopy-opening activity, encourage prompt rgeneration of new trees or other desirable vegetation to rapidly close the time window during which conditions are favorable for invasive plant establishment.
- m. Note that some tree foliage diseases are exacerbated by heavy canopy cover, such as anthracnose.



Site preparation may create favorable conditions for invasive species.

STEWARDSHIP

Figure 2:

Identifying time windows for invasives species management. The goal of this chart is to present basic planning concepts.

> For more detailed information on speciesspecific control, see Appendix G at http://council. wisconsinforestry.org/

garlic mustard common buckthorn first-year basal rosettes actively germination, spring leaf-out avoid spring sap flow germination flowering flowering growing in-seed in-fruit - Herbicide Jan. cut stumps - Hand-pull Feb. Basal bark - Cut/mow Mar. treat • Apr. May June Burn stems spray July ≤ 1" D Aug. Sep. Foliar spray Oct. mature plants Nov. Burn Dec seedlings Caution: Seeds Avoid traveling and fruit may through areas when remain on plants propagules present through winter!

During activities:

Close coordination between landowners, foresters, and loggers will be especially important in effectively and reasonably applying BMPs 4.4-4.6. The Considerations listed in these BMPs are a menu of possible choices. Practitioners may select one or more practices as based on these Considerations in planning an activity.

Equipment cleaning

Invasive species can spread by equipment used in forestry (prŏp' a qyool) activities and by forest workers. Within the context of this Any reproductive chapter, equipment refers to off-road, rubber-tired and tracked equipment, including logging skidders, forwarders and processors, as well as dozers, graders, and other construction equipment. Plant propagules and fungal spores in soil or mud can be transported on equipment, as can insects in all life stages. Invasive species can also be moved by boots, clothing, tools, and on the undercarriages of vehicles. or shoot. In forest insects,

> **BMP 4.4: PRIOR TO MOVING EQUIPMENT ONTO AND OFF** OF AN ACTIVITY AREA. SCRAPE OR BRUSH SOIL AND DEBRIS FROM EXTERIOR SURFACES. TO THE **EXTENT PRACTICAL. TO MINIMIZE THE RISK OF TRANSPORTING PROPAGULES.**

.

Considerations:

- a. Foresters, landowners, and loggers may agree to additional cleaning methods.
- b. Preferred locations for cleaning equipment areas are those where:
 - Monitoring can be conducted at a later date, perhaps in conjunction with post-harvest visits. (See Chapter 2: Elements of Invasive Species Management for guidance on monitoring for invasives.)
 - Equipment is unloaded and loaded.
 - Invasives are less likely to spread from cleaned equipment.
 - Invasive species are already established.
- c. Equipment with the ability to run fans in reverse should use this feature to clean air intakes. Fans and air intakes can harbor plant materials and insects. Reversing the fan direction and blowing loose material out of equipment before leaving a site can reduce the likelihood of moving species to another site. Heat exhausted from the engine when fans are reversed may kill some insects and plant parts.
- d. In areas where invasive species are present, it is a good practice to routinely remove soil, seeds, vegetative matter, or other debris from shoes, clothing, and tools.
- e. To reduce need for equipment cleaning, carry out work under conditions that minimize the risk of spread, e.g., frozen ground, snow cover, seed/propagule absence, etc. (See Figure 2 in Chapter 4 and Appendix G at http://council.wisconsinforestry.org/.)

BMP 4.5: TAKE STEPS TO MINIMIZE THE MOVEMENT OF INVASIVE PLANTS, INSECTS, AND DISEASES TO NON-INFESTED AREAS. DURING FOREST STEWARDSHIP **ACTIVITIES.**

Considerations:

- a. To minimize movement of invasive species propagules, consider excluding infested areas from equipment travel corridors.
- b. Carry out work under conditions that minimize the risk of spread, e.g., frozen ground, snow cover, seed/ propagule absence, etc. (See Figure 2 in Chapter 4 and Appendix G at http://council.wisconsinforestry.org/.)



Propagule

structure or part of an

independently of its

organism that can grow

parent source. In plants,

this may be a fruit, seed,

bud, tuber, root, stem

this may be an egg,

be a spore, mycelial

fragment (similar to

with rooting structures,

larva, pupa or adult. In

forest diseases, this may

roots), or a fruiting body.

30

FOREST STEWARDSHIP



Small patches of garlic mustard can be flagged off and avoided during most forestry operations.

- c. Clean equipment (see BMP 4.4) when moving from infested areas to non-infested areas to reduce the likelihood of spread.
- d. Pre-designate landings to avoid yarding products from infested areas across non-infested areas.
- e. Pre-designate skid and haul trails to minimize equipment travel from infested areas to non-infested areas. (See also *Chapter 5: Forest Access*.)
- f. Harvest and skid in non-infested areas first.
- g. Consider scheduling harvest during time periods when trees are at a low risk of infection by disease and insects following wounding.

BMP 4.6: TAKE REASONABLE STEPS TO AVOID TRAVELING THROUGH OR WORKING IN SMALL, ISOLATED, POPULATIONS OF INVASIVES DURING FOREST STEWARDSHIP ACTIVITIES.

Considerations:

- a. Avoidance is an effective way of slowing the spread of invasive species from isolated satellite populations.
- b. Areas of avoidance should generally be designated prior to the activity.
- c. To minimize movement of invasive species propagules, consider excluding infested areas from equipment travel corridors.
- d. Clean equipment when moving from infested areas to non-infested areas to reduce the likelihood of spread. (See also BMP 4.4 and *Chapter 5: Forest Access.*)
- e. Removal of affected trees is prescribed for some pest issues.



Wisconsin's Forestry BEST MANAGEMENT PRACTICES For Invasive Species

Forest Access

33

Best Management Practices

- **BMP 5.1:** To the extent practical, use existing roads, skid trails, and landings to reduce disturbance.
- **BMP 5.2:** Avoid constructing new roads, skid trails, and landings in areas infested with invasive species where possible.
- **BMP 5.3:** Avoid spreading seeds and other propagules from infested to non-infested areas during road maintenance, reconstruction, new construction, and closure.
- **BMP 5.4:** Where site conditions permit, allow natural revegetation of the roads, skid trails, and landings to occur. If seeding or planting is necessary to minimize the threat of highly damaging invasive species from spreading, use native seed or non-invasive cover crops for revegetation.
- **BMP 5.5:** Ensure, to the extent practical, that fill and gravel are free of invasive species and their propagules.

Forest access roads occupy a relatively narrow strip of land, often composing a network of passageways that provide access into remote reaches of forested landscapes. Many different types of forest access roads exist, though commonly the majority of roads fall within three categories. They include temporary roads, permanent seasonal roads, and permanent all-season forest roads. Skid trails and landings will also be considered in this chapter.

Temporary roads are designed and constructed for shortterm use. Often a temporary road is needed for direct timber harvest access, wildland firefighting, or a specific project. Temporary roads are commonly closed, gated, or bermed after use and artificially or naturally revegetated.

Permanent seasonal roads, also known as permanent secondary roads, are maintained as part of a permanent road system, but are typically narrower and are built to lower engineering standards. Secondary roads may also be restricted to use only when the ground is frozen or firm to prevent rutting or damage to the road base.

Permanent all-season forest roads, also known as permanent primary roads, are the most improved and are constructed and maintained for year-round use. They are vital avenues of a forest transportation system and are often graveled and routinely repaired.

Skid trails are another type of forest access important to consider with invasive species planning. Skid trails provide forestry equipment quick access to felled timber for the immediate aim of transporting logs to a landing.

Landings are where products are sorted and loaded onto trucks; they may be permanent or temporary. Even the short-term use of skid trails and landings by forestry equipment removes vegetation and presents invasive species with the opportunity to colonize areas of bare soil.

Forest stewardship activities rely on the construction and maintenance of roads, skid trails, and landings to provide access to management areas. These access points may facilitate the spread of invasive species by altering habitat conditions, stressing or removing native species, and allowing easier movement of animals and humans into the forest. The Best Management Practices in this chapter refer to existing or new, private or public, forest access roads, skid trails, and landings constructed for the purpose of forest stewardship.

BMP 5.1: TO THE EXTENT PRACTICAL, USE EXISTING ROADS, SKID TRAILS, AND LANDINGS TO REDUCE DISTURBANCE.





Forest access road maintenance can spread invasives.

FOREST ACCESS

Considerations:

- a. Treatment of existing infestations on roads, skid trails, and landings may help prevent further spread.
- b. Consider future uses of the road system, particularly if invasives are present.
- c. Coordinate development of accesses with adjacent landowners when possible.

BMP 5.2: AVOID CONSTRUCTING NEW ROADS, SKID TRAILS, AND LANDINGS IN AREAS INFESTED WITH INVASIVE SPECIES WHERE POSSIBLE.

Considerations:

- a. Survey potential routes for invasives during the growing season.
- b. Limit the number, width, and length of roads, skid trails, and landings to help minimize soil disturbance and to limit the risk of unintentionally transporting invasives into non-infested areas.

c. Use existing infrastructure that is free of invasive

Note: BMP 4.4:

Prior to moving equipment onto and off of an activity area, scrape or brush soil and debris from exterior surfaces, to the extent practical, to minimize the risk of transporting propagules.

ΠJ

- **Propagule** (prŏp' a gyool) Any reproductive structure or part of an organism that can grow independently of its parent source. In plants, this may be a fruit, seed, bud, tuber, root, stem with rooting structures, or shoot. In forest insects. this may be an egg, larva, pupa or adult. In forest diseases, this may be a spore, mycelial fragment (similar to roots), or a fruiting body.
- Species when possible. BMP 5.3: AVOID SPREADING SEEDS AND OTHER PROPAGULES FROM INFESTED TO NON-INFESTED AREAS DURING ROAD MAINTENANCE, RECONSTRUCTION, NEW

CONSTRUCTION, AND CLOSURE.

• • • • • • • • • • • • •

Considerations:

- a. For new road, trail or landing construction, survey potential routes for invasives during the growing season.
- b. Treat infestations on roads, skid trails, and landings before activities begin.
- c. In areas where infestations are present, consider road closures, either permanent (bearing in mind that the use of existing infrastructure is encouraged) or temporary (to avoid activities when propagules are present or to allow for pre-activity control measures).
- d. Limit the spread of existing populations by performing road maintenance from non-infested to infested areas.

- e. Carry out activities under conditions that minimize the risk of spread, e.g., frozen ground, snow cover, seed/ propagule absence, etc. (See Figure 2 in Chapter 4 and Appendix G at <u>http://council.wisconsinforestry.org/</u>.)
- f. Clean equipment after operations in infested areas.
- g. Run equipment air intake fans in reverse when moving from infested to non-infested areas.
- h. Check non-infested areas for new invasions where road work has taken place 1-2 years after the activity.
- i. For road, trail or landing closures, erect a barrier such as a gate, berm, or boulders; and post "Closed" signs stating the length of time and/or reason for closure, and invite acceptable uses, to encourage compliance.
- BMP 5.4: WHERE SITE CONDITIONS PERMIT, ALLOW NATURAL REVEGETATION OF THE ROADS, SKID TRAILS, AND LANDINGS TO OCCUR. IF SEEDING OR PLANTING IS NECESSARY TO MINIMIZE THE THREAT OF HIGHLY DAMAGING INVASIVE SPECIES FROM SPREADING, USE NATIVE SEED OR NON-INVASIVE COVER CROPS FOR REVEGETATION.

Note:

BMP 6.2:

Revegetate or reforest as quickly as feasible after site disturbance.

BMP 6.3:

When consistent with site conditions and goals, allow natural revegetation of the ground layer to occur. If seeding or planting is necessary to minimize the threat of highly damaging invasive species from spreading, use native seed or noninvasive cover crops for revegetation.

h

<u>Considerations:</u> a. Revegetate

- a. Revegetate roads that will not receive continued motorized use, i.e., temporary roads, skid trails, and landings.
- b. In areas where invasive species are known to be in the seed bank, it may be necessary to treat invasives before revegetating.
- c. A non-persistent cover crop, such as annual rye or oats, can be used to temporarily and rapidly stabilize the soil, discourage the establishment of invasive species, and allow native species to re-colonize. In some situations, annual crops may not be competitive with invasives and more persistent non-invasive plant materials would be preferred.
- d. Do not plant invasive species. (See Table 1.)

34

.

FOREST ACCESS

Appendix H at http://council wisconsinforestry.org/

τJ

- e. Use weed-free, locally appropriate seed mixes where available. (A list of nurseries that carry native plants and seeds is available on the Wisconsin DNR website http://dnr.wi.gov/org/land/er/plants/nurseries.htm.)
- f. Fertilizer should not be used when revegetating with native plant species. Native plants do not need additional nutrients; the fertilizer may encourage the growth of invasives and other weed species.
- g. Use weed-free mulch where available. Be aware "Marsh hay" may contain reed canary grass, for example.
- h. Monitor newly revegetated areas for highly damaging invasive species and treat as necessary.

	Common Name	Scientific Name
	smooth brome grass	Bromus inermis
Table 1:	crown vetch	Coronilla varia
Do not use these species for roadside plantings.	quack grass	Elytrigia repens
Many previously recommended species are	flat pea	Lathyrus sylvestris
now presenting invasive	Chinese lespedeza	Lespedeza cuneata
problems.	bird's foot trefoil	Lotus comiculatus
For species recommended for revegetation see	big leaf lupine	Lupinus polyphyllus
pendix H at <u>http://council.</u> wisconsinforestry.org/.	reed canary grass	Phalaris arundinacea

BMP 5.5: ENSURE, TO THE EXTENT PRACTICAL, THAT FILL AND GRAVEL ARE FREE OF INVASIVE SPECIES AND THEIR PROPAGULES.

Considerations:

- a. Keep stockpiled material free of invasive species.
- b. Avoid infested source material, or treat it to remove invasive species prior to use.



Wisconsin's Forestry **BEST MANAGEMENT PRACTICES** For Invasive Species

Reforestation and Revegetation

37

Best Management Practices

- **BMP 6.1:** Limit the introduction and spread of invasives during reforestation or revegetation site preparation activities.
- **BMP 6.2:** Revegetate or reforest as quickly as feasible after site disturbance. (See also BMP 5.4.)
- **BMP 6.3:** When consistent with site conditions and goals, allow natural revegetation of the ground layer to occur. If seeding or planting is necessary to minimize the threat of highly damaging invasive species from spreading, use native seed or non-invasive cover crops for revegetation. (See also BMP 5.4.)
- **BMP 6.4:** Select plant materials that are site appropriate to favor establishment and vigor.
- **BMP 6.5:** Plan for post-planting management of invasive species. (See also BMP 3.5.)

Reforestation is the reestablishment of forest cover either naturally (e.g., natural seeding, coppice, root suckers) or artificially (e.g., direct seeding or planting).

Invasive species can interfere with reforestation efforts by limiting regeneration success through direct competition for resources or by altering ecological interactions. For example, garlic mustard has been found to release a chemical that attacks a fungus on which tree roots depend for nutrient uptake (Stinson et al. 2006).

The use of accepted methods for successfully establishing the desired vegetation is important for quick forest establishment and not inadvertently encouraging invasives. *Wisconsin Management Guidelines* (Wisconsin DNR 2003) discusses methods for reforestation including: planting, seedling care and handling, root pruning and culling, machine and hand planting, transporting, seedling storage, direct seeding, and reforestation aids.

Revegetation is the reestablishment and development of vegetation. The purpose of revegetation is to provide ground cover with desirable species, as quickly as possible, in the hopes of discouraging establishment by invasive species.

Revegetation can be temporary or permanent depending on site conditions and goals. Temporary revegetation with a short-lived cover crop may be the goal when it's thought that native vegetation will recapture an area in a relatively short time. Permanent revegetation with native species may be the goal when little or no desirable vegetation is nearby to colonize the disturbed ground. Of course, temporary and permanent cover can be used in conjunction with each other. Often times a short-lived cover crop like annual rye is planted to quickly occupy disturbed ground and act as a nurse crop while a permanent cover is establishing.

BMP 6.1: LIMIT THE INTRODUCTION AND SPREAD OF INVASIVES DURING REFORESTATION OR REVEGETATION SITE PREPARATION ACTIVITIES.

REFORESTATION AND REVEGETATION

Other impacts of invasive plants:

Leaves of buckthorn are very high in nitrogen and decompose very quickly. This alters the soil carbon:nitrogen ratio that favors invasive species. It also reduces the leaf litter layer and organic matter in the soil, thereby reducing water infiltration rates and water holding capacity. The combination of these impacts makes seedling germination and survival difficult for many native trees and understory plants.

This indicates that this species not only impacts tree regeneration but also the growth of established trees.

REFORESTATION AND REVEGETATION

Site preparation methods should be determined by site conditions, silvicultural requirements of the target tree species, and site preparation objectives (Wisconsin DNR 2003). Site preparation can be accomplished by mechanical methods, chemical methods and/or prescribed burning. Often these methods are used in conjunction to control competing vegetation. Mechanical site preparation can include scarification, roller chopping, disking, tilling, and raking.

Most site preparation methods involve disturbing the soil bed by removing existing vegetation and exposing soil to create a favorable growing environment for trees or other desirable vegetation. It is important to keep in mind that site preparation methods will create conditions favorable to invasive plants as well. New invasive species may become established and existing populations may expand.

Considerations:

.

BMP 4.4: Prior to moving equipment onto and off of an activity area, scrape or brush soil and debris from exterior surfaces, to the extent practical, to minimize the risk of transporting propagules.

Note:

- a. In areas where invasive species are known to be present, including in the seed bank, it may be necessary to treat invasives as part of the site preparation process. Keep in mind it is almost always easier to treat invasives before an area is planted to its desired vegetation.
- b. Time site preparation activities to avoid spreading invasive seeds and other propagules. (See Figure 2 in Chapter 4 and Appendix G at <u>http://council.</u> wisconsinforestry.org/.)
- c. While ground disturbance is necessary to aid in germination and establishment of desirable vegetation, it should not extend beyond the area where reforestation or revegetation is desired.
- d. Consider targeted approaches (patch or row scarification) if broadcast mechanical site preparation is likely to spread infestations or initiate infestations (Wisconsin DNR 2003).
- e. Spot application of herbicides may reduce the impact to non-target plants.
- f. Avoid damaging branches, stems, or roots of any standing trees during mechanical site preparation.
- g. Retain native vegetation in and around the activity area to the extent possible (Clark 2003).

BMP 6.2: REVEGETATE OR REFOREST AS QUICKLY AS FEASIBLE AFTER SITE DISTURBANCE. (SEE ALSO BMP 5.4.)

3

Considerations:

- a. The time window from the end of logging to site preparation to reforestation or revegetation has the highest likelihood of invasive species colonizing disturbed soil (Clark 2003).
- b. Getting planted materials into the ground before invasives are established gives them the best chance for survival.
- c. Keep in mind that thorough site preparation should not be sacrificed to plant quickly. Sites that are not properly prepped for planting will more likely have problems with competing vegetation and thus not be as successful.

BMP 6.3: WHEN CONSISTENT WITH SITE CONDITIONS AND GOALS, ALLOW NATURAL REVEGETATION OF THE GROUND LAYER TO OCCUR. IF SEEDING OR PLANTING IS NECESSARY TO MINIMIZE THE THREAT OF HIGHLY DAMAGING INVASIVE SPECIES FROM SPREADING, USE NATIVE SEED OR NON-INVASIVE COVER CROPS FOR REVEGETATION. (SEE ALSO BMP 5.4.)

3

Natural revegetation is most likely to occur when a site is free of invasive species and is surrounded by native plants ready to occupy bare soil. Natural revegetation is not likely to occur in areas with continued disturbance, during drought conditions, or when desirable native vegetation is not present. Nor is it likely to be successful in a timely manner on dry sites due to lack of moisture and limited seed set.

Considerations:

a. A non-persistent cover crop, such as annual rye or oats, can be used to temporarily and rapidly stabilize the soil, discourage the establishment of invasive species, and allow native species to re-colonize. In some situations, annual crops may not be competitive with invasives and more persistent non-invasive plant materials would be preferred.



After disturbance soil may be hand seeded to prevent colonization by invasive species.

- b. In areas where invasive species are known to be in the seed bank, it may be necessary to treat invasives before revegetating.
- c. Use weed-free, locally appropriate seed mixes where available. (A list of nurseries that carry native plants and seeds is available on the Wisconsin DNR's website http://dnr.wi.gov/org/land/er/plants/nurseries.htm.)
- d. Fertilizer should not be used when revegetating with native plant species. Native plants do not need additional nutrients; the fertilizer may encourage the growth of invasives and other weed species.
- e. Use weed-free mulch where available. Be aware "Marsh hay" may contain reed canary grass, for example.
- f. Monitor newly revegetated areas for highly damaging invasive species and treat as necessary.
- BMP 6.4: SELECT PLANT MATERIALS THAT ARE SITE APPROPRIATE TO FAVOR ESTABLISHMENT AND VIGOR.

Considerations for reforestation:

Chapter 6 Reforestation and Revegetation

- a. Healthy trees endure infestation and infection better than stressed trees.
- b. Use plant materials from local sources of known, regional adaptation. (Plant materials may be available from other areas of a species' geographic range with greater growth potential and similar adaptation.)
- c. Use native or non-invasive non-natives.
- d. Plant a diversity of tree species where possible (Wisconsin DNR 2003).
- e. Examine stock before planting—be sure it is not diseased or infested with insects. (Note: It is not common for stock to be diseased. However, a disease like gall rust could easily be identified, and those plants could be culled.)
- f. Recognize that non-native earthworms and invasive plant propagules may inhabit containerized stock.

Considerations for revegetation:

g. Use weed-free, locally appropriate seed mixes where available. (A list of nurseries that carry native plants and seeds is available on the Wisconsin DNR website <u>http://dnr.wi.gov/org/land/er/plants/nurseries.htm</u>.)

h. Use locally sourced seed if available, because it will be

best adapted to the local environmental conditions.

i. Select plant materials that would be competitive with

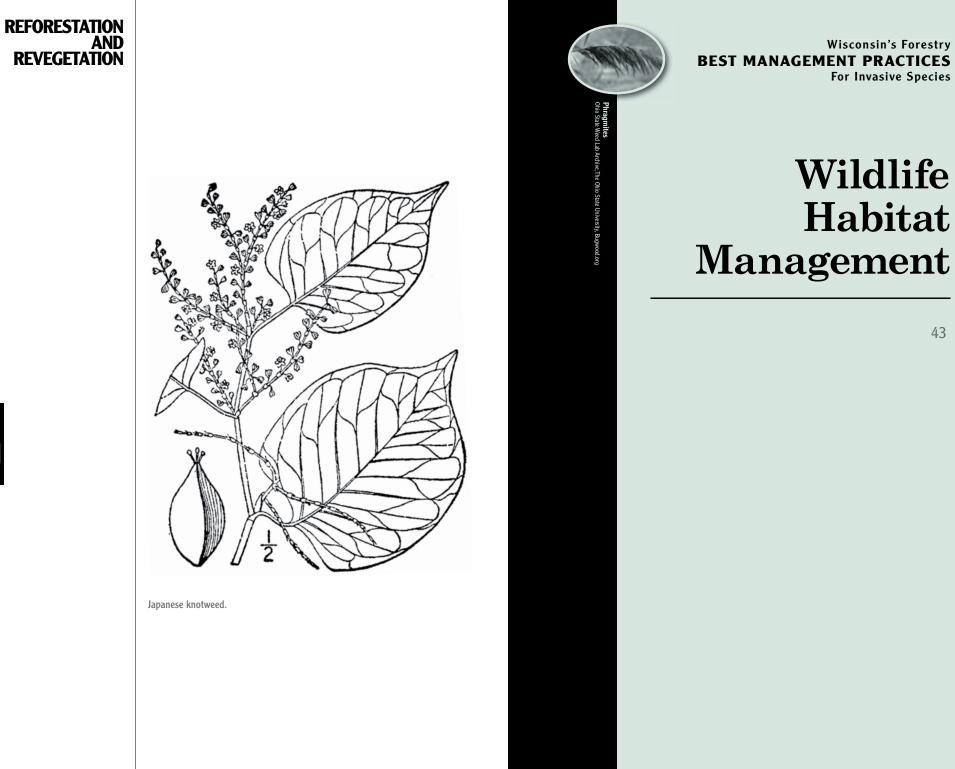


- Selecting appropriate seed/ stock sources will improve the overall productivity of the planting.
- BMP 6.5: PLAN FOR POST-PLANTING MANAGEMENT OF INVASIVE SPECIES. (SEE ALSO BMP 3.5.)

invasive species should they occur.

Considerations:

- a. After reforestation or revegetation activity, monitor for and treat new or expanded invasive plant infestations (Wisconsin DNR 2003).
- b. Where feasible or practical, manage existing populations of invasive insects and diseases. (See Appendix G at <u>http://council.wisconsinforestry.org/</u>.)
- c. Consider the following actions if you have a heavy infestation of invasive species: plant tree species that can be broadcast sprayed with herbicides to kill competing vegetation, including invasive plants, without killing the tree; plant species (e.g. oaks) that can tolerate prescribed burning to control competing vegetation; plant trees that are already large enough to overtop and out-compete invasive plants.



43

Best Management Practices

- **BMP 7.1:** Provide training in identification of locally known invasive plants and pests to land managers whose objective is wildlife management.
- **BMP 7.2:** Select non-invasive species for seed mixes and plant materials used in wildlife habitat projects. (See also Chapter 6: Reforestation and Revegetation.)
- **BMP 7.3:** If invasive tree or brush removal is planned, ensure that it is applied within the appropriate time window such that introduction and spread of invasive species is limited.
- **BMP 7.4:** If desirable (i.e. native or non-invasive) tree or brush removal is planned as part of habitat enhancement, ensure that it is applied within the appropriate time window such that introduction and spread of invasive species is limited.
- **BMP 7.5:** Prior to moving equipment onto and off of a management unit, scrape or brush soil and debris from exterior surfaces, to the extent practical, to minimize the risk of transporting propagules.
- **BMP 7.6:** Take steps to minimize the movement of invasive plants, insects, and diseases to non-infested areas during habitat maintenance activities.
- **BMP 7.7:** Consider the likely response of invasive species or target species when prescribing activities that result in soil disturbance or increased sunlight.

Many working forests throughout Wisconsin are also managed for wildlife habitat. In addition to providing important food and shelter for our State's wildlife, this habitat also provides valued opportunities for humans, including wildlife viewing and hunting.

This chapter addresses forest stewardship practices that are undertaken to enhance wildlife habitat within forests that are also being managed for timber production. Guidelines in this chapter are similar to those found elsewhere in the document, but are assembled here to provide a condensed set of BMPs that apply to the activities of land managers whose objective is wildlife management.

Forest stewardship that incorporates wildlife objectives may employ the following practices, depending on the wildlife species desired:

- · Creating and maintaining wildlife openings.
- Planting tree species that enhance wildlife habitat for food, forage, nesting sites, cover.
- Selective removal of trees that are less valuable for the desired wildlife species, while retaining tree species or growth forms that benefit them.
- Retaining snag and den trees and live trees that may become future snags or den trees.
- Creating patches of early-successional forest (e.g., aspen, paper birch) through even-aged management.
- Manipulating stand structure during timber harvest (e.g., creating forest gaps in northern hardwoods for gap-associated songbirds, reducing density in oak forests to favor savanna associates).

The many different kinds of wildlife found in Wisconsin use a variety of habitats, including small isolated openings, large unbroken patches of forest, dense conifer thickets, savannalike oak stands of low tree density, and homogeneous habitats (e.g., plantations) that contain a high amount of edge. Some of these habitats are inherently more susceptible to invasive species than others, particularly where forest edge habitat is extensive, and where intensive maintenance activities are required. Sunny forest edges favor germination of invasive plants, providing a pathway for them to spread to the interior of a stand. Intensive maintenance activities, such as mowing wildlife openings, present another potential risk for invasive species to be introduced on machinery.





Snag and den tree

WILDLIFE	
HABITA	
MANAGEMENT	

If forest stands are small and isolated, if management practices promote extensive habitat edge, or if intensive management is required to maintain habitat, a land manager must carefully consider the risks of invasive species along with the benefits to wildlife, and develop longterm management strategies accordingly.

See *Chapter 3: Management Planning* for information on how to develop an Invasive Species Strategy for the site. Whenever possible, and consistent with project scale and objectives, integrate the management of invasive species into standard wildlife habitat management practices.

Note:

It is not within the purview of this manual to address the recreational aspects of forest wildlife habitat management vis-à-vis invasive species. BMP 7.1: PROVIDE TRAINING IN IDENTIFICATION OF LOCALLY KNOWN INVASIVE PLANTS AND PESTS TO LAND MANAGERS WHOSE OBJECTIVE IS WILDLIFE MANAGEMENT.

BMP 7.2: SELECT NON-INVASIVE SPECIES FOR SEED MIXES AND PLANT MATERIALS USED IN WILDLIFE HABITAT PROJECTS. (SEE ALSO *CHAPTER 6: REFORESTATION AND REVEGETATION.*)



species.

.

Considerations specific to wildlife management:

a. Select native plant species whenever possible for habitat plantings.

Good Practice:

When working in areas where invasive species are present, habitat managers should routinely remove soil, seeds, vegetative matter, or other debris from shoes, clothing, and tools. habitat plantings.
b. Be a cautious consumer of new non-native species, whose invasive potential is currently unknown. For example, some non-native oak and hickory species are promoted for mast, but native genotypes may reduce the risk of introducing a potentially invasive new

c. Do not plant invasive species. Be aware of invasive species that were promoted historically for wildlife habitat projects; examples include: autumn olive and non-native bush honeysuckles.

BMP 7.3: IF INVASIVE TREE OR BRUSH REMOVAL IS PLANNED, ENSURE THAT IT IS APPLIED WITHIN THE APPROPRIATE TIME WINDOW SUCH THAT INTRODUCTION AND SPREAD OF INVASIVE SPECIES IS LIMITED.



Considerations:

- a. For removal of invasive trees, shrubs, and herbs, consider life history of target species in relation to timing of control methods and harvest. (See Figure 2 in Chapter 4 and Appendix G at <u>http://council.</u><u>wisconsinforestry.org/</u>.)
- b. Allow time and resources for post-activity follow-up control measures, due to persistent seedbank and resprouting.

BMP 7.4: IF DESIRABLE (I.E. NATIVE OR NON-INVASIVE) TREE OR BRUSH REMOVAL IS PLANNED AS PART OF HABITAT ENHANCEMENT, ENSURE THAT IT IS APPLIED WITHIN THE APPROPRIATE TIME WINDOW SUCH THAT INTRODUCTION AND SPREAD OF INVASIVE SPECIES IS LIMITED.

Considerations:

a. Schedule harvest during time periods when trees are a low risk of infection by disease and insects following wounding. (See Appendix G at <u>http://council.</u> <u>wisconsinforestry.org/</u>.)

Equipment cleaning

Invasive species can spread by equipment used in wildlife habitat management activities. Within the context of this chapter, equipment refers to off-road, rubber-tired and tracked equipment, such as tractors used for wildlife opening maintenance. Plant propagules and fungal spores in soil or mud can be transported on equipment, as can insects in all life stages. Invasive species can also be moved by boots, clothing, tools, and on the undercarriages of vehicles.



Brush removal can spread invasive propagules if not timed properly.

Forest Access:

Trails and roads may be created through forested habitats for the benefits of land managers or recreational users. These access points may facilitate the spread of invasive species by altering habitat conditions, stressing or removing native species, and allowing easier movement of animals and humans into the forest. See Chapter 5: Forest Access for pertinent BMPs and considerations.

44

WILDLIFE HABITAT MANAGEMENT

BMP 7.5: PRIOR TO MOVING EQUIPMENT ONTO AND OFF OF A MANAGEMENT UNIT, SCRAPE OR BRUSH SOIL AND DEBRIS FROM EXTERIOR SURFACES, TO THE EXTENT PRACTICAL, TO MINIMIZE THE RISK OF TRANSPORTING PROPAGULES.

Propagule

(prŏp' a qyool) Any reproductive structure or part of an organism that can grow independently of its parent source. In plants, this may be a fruit, seed, bud, tuber, root, stem with rooting structures, or shoot. In forest insects. this may be an egg, larva, pupa or adult. In forest diseases, this may be a spore, mycelial fragment (similar to roots), or a fruiting body.

Considerations:

.

- a. Foresters, landowners, and loggers may agree to additional cleaning methods.
- b. Preferred locations for cleaning equipment area are those where:
 - Monitoring can be conducted at a later date, perhaps in conjunction with post-harvest visits. (See Chapter 2: Elements of Invasive Species Management for guidance on monitoring for invasives.)
 - Equipment is unloaded and loaded.
 - Invasives are less likely to spread from cleaned equipment.
 - Invasive species are already established.
- c. Equipment with the ability to run fans in reverse should use this feature to clean air intakes. Fans and air intakes can harbor plant materials and insects. Reversing the fan direction and blowing loose material out of equipment before leaving a site can reduce the likelihood of moving species to another site. Heat exhausted from the engine when fans are reversed may kill some insects and plant parts.
- d. In areas where invasive species are present, it is a good practice to routinely remove soil, seeds, vegetative matter, or other debris from shoes, clothing, and tools.
- e. To reduce need for equipment cleaning, carry out work under conditions that minimize the risk of spread, e.g., frozen ground, snow cover, seed/propagule absence, etc. (See Figure 2 in Chapter 4 and Appendix G at <u>http://</u> <u>council.wisconsinforestry.org/</u>.)

BMP 7.6: TAKE STEPS TO MINIMIZE THE MOVEMENT OF INVASIVE PLANTS, INSECTS, AND DISEASES TO NON-INFESTED AREAS DURING HABITAT MAINTENANCE ACTIVITIES.

Considerations:

- a. To minimize movement of invasive species propagules, consider excluding infested areas from maintenance equipment travel corridors.
- b. Carry out work under conditions that minimize the risk of spread, e.g., frozen ground, snow cover, seed/ propagule absence, etc. (See Figure 2 in Chapter 4 and Appendix G at <u>http://council.wisconsinforestry.org/</u>.)
- c. Clean equipment (See BMP 7.5) when moving from infested areas to non-infested areas to reduce the likelihood of spread.



Tire tread packed with soil may carry invasive propagules.

Prescribed Fire:

.

Prescribed fire is utilized in wildlife habitat management for a number of reasons: for invasive species control, site preparation for planting or seeding, land conversion to a historical fire regime. site maintenance (e.g., prairie grass burns) and for site composition management (e.g., limiting succession of oak woodland to maple/ basswood). See *Chapter* 8: Fire Management for pertinent BMPs and considerations.

BMP 7.7: CONSIDER THE LIKELY RESPONSE OF INVASIVE SPECIES OR TARGET SPECIES WHEN PRESCRIBING ACTIVITIES THAT RESULT IN SOIL DISTURBANCE OR INCREASED SUNLIGHT.

Considerations for soil disturbance:

- a. Ground disturbance can uproot existing vegetation and expose soil, creating a seedbed where invasive plants may become established or expand their numbers. This may result in overwhelming competition for native vegetation and desirable trees.
- b. Before conducting tilling, installing plow lines for prescribed burning, or other activities that expose soil, consider the invasive plant species present on the site and the potential for other species to arrive. If there is a seedbank of invasive plants, or if seed-producing individuals are nearby, control measures may be warranted.
- c. Soil disturbance may be used as an invasive species control strategy in infested areas by depleting the seedbank and employing aggressive follow-up control measures.
- d. After a soil disturbance activity, encourage prompt regeneration of new trees or other desirable vegetation to rapidly close the time window during which conditions are favorable for invasive plant establishment.
- e. Retain native vegetation in and around the activity area to the extent possible (Clark 2003).
- f. After a soil-disturbing activity, monitor the area and treat new invasive plant infestations.

WILDLIFE HABITAT MANAGEMENT

Considerations for canopy manipulation:

Achieving forest wildlife habitat management objectives often requires opening the canopy. Some common timber harvest techniques that promote canopy opening include clearcuts, shelterwood cuts, patch cuts for wildlife openings, and increasing habitat edge. Many invasive plants, however, are stimulated when additional light becomes available and may gain pathways to forest interiors via establishment in openings or along edges.

- g. Consider conducting control treatments in advance of opening the canopy to reduce the impacts of invasive plant species that are present on-site or that hold potential for invasion.
- h. Consider deferring canopy openings altogether in a heavily infested or vulnerable area.
- i. Opening the canopy, sometimes combined with soil disturbance, may be used as an invasive species control strategy in infested areas by depleting the seedbank and employing aggressive follow-up control measures.
- j. After a canopy-opening activity, encourage prompt regeneration of new trees or other desirable vegetation to rapidly close the time window during which conditions are favorable for invasive plant establishment.
- k. Note that some tree foliage diseases are exacerbated by heavy canopy cover, such as anthracnose.

Wisconsin's Forestry BEST MANAGEMENT PRACTICES For Invasive Species

Fire Management

•	PRE-FIRE, PRE-IN	CII	DE	-N	IT					
	TRAINING	• •	• •	••	•••	•	• •	••	•••	. 49
•	PRESCRIBED FIRE		• •		•••	•	•••	••	•••	. 49

Best Management Practices

- **BMP 8.1:** Incorporate invasive species awareness, identification, and prevention education into fire training (e.g. fire effects and prescribed fire training).
- **BMP 8.2:** Avoid placing fire breaks in infestations of invasive species.
- **BMP 8.3:** Incorporate invasive species considerations into the planning of prescribed burns. (See also Chapter 3: Management Planning.)
- **BMP 8.4:** Avoid spreading invasive seeds and other propagules from infested to non-infested areas during prescribed fire activities.
- **BMP 8.5:** Following a prescribed burn, rehabilitate soil disturbance related to burn activities, especially bladed or plowed firelines, where invasive species establishment is likely.
- **BMP 8.6:** When possible, avoid infestations when constructing fire breaks.
- **BMP 8.7:** Avoid spreading invasive seeds and other propagules from infested to non-infested areas during fire fighting activities.
- **BMP 8.8:** Following a wildfire, rehabilitate soil disturbance related to suppression activities, especially bladed or plowed firelines, where invasive species establishment is likely.

Due to the nature of wildfire, it is recognized that restricting the spread of invasive species may not always be possible. Life safety, property, and resources shall remain the priorities (in that order) for wildfire suppression.

However, the management of invasive species should be integrated into standard prescribed fire practices whenever consistent with project scale and objectives.

Prescribed fire is utilized in forestry practices for a number of reasons: invasive species control, site preparation for tree planting or direct seeding, land conversion to a historical fire regime, site composition management (e.g. under burning in oak stands to set back red maple growth), and reducing fuel accumulations to prevent wildfires. Prescribed fire can be an effective and less costly management tool.

When utilizing prescribed fire for forest stewardship practices, consider the use of the Fire Effects Information System website (<u>http://www.fs.fed.us/database/feis/</u>). This website offers information regarding how various animal and plant species, including invasive plants, react to fire. It also contains information regarding what intensity of fire is best for the management of these species.

Another website that may be useful in deciding whether prescribed fire is a viable management technique is the Nature Conservancy's Global Invasive Species Team website (<u>http://www.imapinvasives.org/GIST/ESA/index.html</u>). The website features Invasive Plant Species Summaries which give information regarding the management of various invasive species.

MANAGEMENT

FIRE



Prescribed fire can control some invasives, but the activities associated with it can also spread invasives.

Always rely on trained personnel to plan and implement prescribed burns. Before conducting prescribed burns, obtain a burning permit from the Wisconsin DNR or your local municipal or township authorities.

Pre-fire, Pre-incident Training

BMP 8.1: INCORPORATE INVASIVE SPECIES AWARENESS, IDENTIFICATION, AND PREVENTION EDUCATION INTO FIRE TRAINING (E.G. FIRE EFFECTS AND PRESCRIBED FIRE TRAINING).

Prescribed Fire

BMP 8.2: AVOID PLACING FIRE BREAKS IN INFESTATIONS OF INVASIVE SPECIES.



.....

FIRE MANAGEMENT

Considerations:

- a. Preplanning:
 - Conduct a property survey for invasive plant species in and outside of the burn unit near the planned fire break.
 - Incorporate invasive species information into pre prescribed burn briefings.
 - Before moving equipment from the maintenance building/garage to the burn site remove invasive species and their propagules.

$b. \ \mbox{Location:}$

- Fire break construction (by mowing, plowing, or hand line) can spread invasives.
- Locate fire breaks to limit the potential to spread invasive species.
- If invasive species are present that are damaged or killed by fire, incorporate the area of infestation into the burn unit when feasible.
- If invasive species are present that are promoted by fire, exclude the area of infestation from the burn unit when feasible.

c. Fire break type:

- Utilize existing natural and man-made breaks (lakes, streams, roads, trails, etc.) when possible.
- If invasive species are present consider utilizing a fire break type that restricts the spread of the infestation (i.e. mowed vs. mineral soil).

d. Construction:

- Time the mowing of fire breaks to avoid the spread of invasive species. For example, mow before plants have seed heads.
- Construct firebreaks only deep enough and wide enough to control the spread of the fire (Wisconsin DNR 2003).
- BMP 8.3: INCORPORATE INVASIVE SPECIES CONSIDERATIONS INTO THE PLANNING OF PRESCRIBED BURNS. (SEE ALSO CHAPTER 3: MANAGEMENT PLANNING.)

Considerations:

seeds.

b.

a. If an invasive species is present that is sensitive to fire, consider timing and conditions of the fire to maximize control. For example, burning buckthorn in early spring when plant carbohydrate stores are at their lowest may kill buckthorn seedlings and saplings or reduce resprouting vigor in older plants.



Consider the response

- If an invasive species is present that is promoted by fire, consider a different management technique or plan follow up invasive control measures. For example, burns may stimulate the germination of buckthorn seeds. Follow up treatments (e.g. herbicide) should then be used to kill the established seedlings. Planning for this response and follow up can be used as a technique for depleting the seedbank of invasive plant
- c. See Appendix A for an overview of control methods and Appendix G at <u>http://council.wisconsinforestry.org/</u> for a list of highly invasive plant species.

BMP 8.4: AVOID SPREADING INVASIVE SEEDS AND OTHER PROPAGULES FROM INFESTED TO NON-INFESTED AREAS DURING PRESCRIBED FIRE ACTIVITIES.

- a. Do not move equipment from a burn unit that has invasive species to an area that is free of invasive species unless the equipment has been cleaned.
- b. A thorough cleaning of equipment at the end of the burn day will minimize spread.
- c. Maintain an invasive-free equipment staging area and cleaning area, for example, by cleaning equipment on a non-porous surface like blacktop or on a filter pad to collect debris removed from vehicles.
- d. To prevent the spread of aquatic invasives, avoid moving water from one waterbody to another. For example, any equipment that draws water from one waterbody should not be drained into another waterbody. As part of general maintenance, equipment, such as portable pumps and hoses, should be flushed and run with clean water between uses. Also, waterbodies with particularly virulent diseases (e.g. Viral Hemorrhagic Septicemia) should be excluded from use during fire operations.

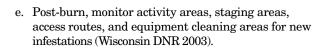
Note:

.

BMP 4.4:

Prior to moving equipment onto and off of an activity area, scrape or brush soil and debris from exterior surfaces, to the extent practical, to minimize the risk of transporting propagules.

FIRE MANAGEMENT



BMP 8.5: FOLLOWING A PRESCRIBED BURN, REHABILITATE SOIL DISTURBANCE RELATED TO BURN ACTIVITIES, ESPECIALLY BLADED OR PLOWED FIRELINES, WHERE INVASIVE SPECIES ESTABLISHMENT IS LIKELY.

J

Note:

BMP 6.2:

BMP 6.3: When consistent with

Revegetate or reforest as

guickly as feasible after

site disturbance.

site conditions and

goals, allow natural

revegetation of the

ground layer to occur.

If seeding or planting is

necessary to minimize the threat of highly

use native seed or non-

invasive cover crops for

damaging invasive species from spreading,

revegetation.

Considerations:

- a. Revegetate firelines in areas that are most likely to be colonized by invasive species (e.g. areas that are near existing populations of invasive species).
- b. Limit soil disturbance during break rehabilitation.
- c. Rehabilitation of firelines can prevent the use of fireline corridors as illegal motorized vehicle travelways. Place sufficient sod, downed trees, root wads, and boulders to block access by motorized vehicles and to slow the flow of water, both of which may carry seeds of invasive plants.

Wildfire Suppression

BMP 8.6: WHEN POSSIBLE, AVOID INFESTATIONS WHEN CONSTRUCTING FIRE BREAKS.

There are two methods to attacking a wildfire: direct attack and indirect attack. In the **direct attack** method firefighters build a fire break directly along the edge of the wildfire. It is understood that direct attack prevents the decision of where to place the fire line in conjunction with areas that have, or do not have, invasive species present. In the **indirect attack** method firefighters build a fire break at a safe distance away from the fire and burn the area between the fire break and the fire to remove fuel.

Considerations for Indirect attack:

- a. Location:
 - Fire break construction (by mowing, plowing, or hand line) can spread invasives.
 - Locate fire breaks to limit the potential to spread invasive species.
 - If invasive species are present that are damaged or killed by fire, incorporate the area of infestation into the burn unit when feasible.
 - If invasive species are present that are promoted by fire, exclude the area of infestation from the burn unit when feasible.

b. Fire break type:

- Utilize existing natural and man-made fire breaks (lakes, streams, roads, trails, etc.) when possible.
- c. Construction:
 - Construct firebreaks only deep enough and wide enough to control the spread of the fire (Wisconsin DNR 2003).

BMP 8.7: AVOID SPREADING INVASIVE SEEDS AND OTHER PROPAGULES FROM INFESTED TO NON-INFESTED AREAS DURING FIRE FIGHTING ACTIVITIES.

Considerations:

a. When feasible, do not move equipment from a burn unit that has invasive species to an area that is free of invasive species unless the equipment has been cleaned.

- b. A thorough cleaning of equipment at the end of the burn day will minimize spread.
- c. Maintain an invasive-free equipment staging area and cleaning area, for example, by cleaning equipment on a non-porous surface like blacktop or on a filter pad to collect debris removed from vehicles.

Note:

BMP 4.4:

Prior to moving equipment onto and off of an activity area, scrape or brush soil and debris from exterior surfaces, to the extent practical, to minimize the risk of transporting propagules.

.

FIRE MANAGEMENT

Note:

BMP 6.2: Revegetate or reforest as quickly as feasible after site disturbance.

BMP 6.3:

When consistent with site conditions and goals, allow natural revegetation of the ground layer to occur. If seeding or planting is necessary to minimize the threat of highly damaging invasive species from spreading, use native seed or noninvasive cover crops for revegetation. d. To prevent the spread of aquatic invasives, avoid moving water from one waterbody to another. For example, any equipment that draws water from one waterbody should not be drained into another waterbody. As part of general maintenance, equipment, such as portable pumps and hoses, should be flushed and run with clean water between uses. Also consider excluding waterbodies with particularly virulent diseases (e.g. Viral Hemorrhagic Septicemia) from use during fire operations.

e. Post-burn, monitor activity areas, staging areas, access routes, and equipment cleaning areas for new infestations (Wisconsin DNR 2003).

BMP 8.8: FOLLOWING A WILDFIRE, REHABILITATE SOIL DISTURBANCE RELATED TO SUPPRESSION ACTIVITIES, ESPECIALLY BLADED OR PLOWED FIRELINES, WHERE INVASIVE SPECIES ESTABLISHMENT IS LIKELY.

Y

Considerations:

- a. Invasive species that establish a seed source in firelines can spread into adjacent areas (Merriam et al. 2006).
- b. Revegetate firelines in areas that are most likely to be colonized by invasive species (i.e. areas that are near existing populations of invasive species).
- c. Rehabilitation of firelines can prevent the use of fireline corridors as illegal motorized vehicle travelways. Place sufficient sod, downed trees, root wads, and boulders to block access by motorized vehicles and to slow the flow of water, both of which may carry seeds of invasive plants.
- d. Limit soil disturbance during break rehabilitation.

THE WISCONSIN DEPARTMENT OF NATURAL RESOURCES, DIVISION OF FORESTRY DOES NOT HAVE SPECIFIC STATUTORY AUTHORITYTO REHABILITATE PRIVATE LANDS WHERE THEY HAVE DISTURBED SOILS AS A RESULT OF THEIR SUPPRESSION ACTIONS. MOREOVERTHERE IS A CONSTITUTIONAL PROHIBITION ON WORKS OF INTERNAL IMPROVEMENT THAT EFFECTIVELY PREVENTS FIRE REHABILITATION ON PRIVATE LANDS (ARTICLE VIII, SECTION 10, WISCONSIN CONSTITUTION).



Wisconsin's Forestry BEST MANAGEMENT PRACTICES For Invasive Species

Transport of Woody Material

- LONG-RANGE TRANSPORT......55
- **REGULATORY CONSIDERATIONS**...55

Chapter 8 Fire Management

Best Management Practices

BMP 9.1: Prior to trucking, implement mitigation strategies to reduce the risk of transporting highly damaging invasive insect and disease species when present, to the extent practical.

Long-range Transport

Movement of invasive species occurs naturally in a wide variety of ways. Some species of plants, insects, and fungi have very small reproductive propagules that can be moved long distances by wind without the influence of human activity. There are however, some invasive species that do not move long distances on their own including emerald ash borer, sirex wood wasp, Asian longhorned beetle and oriental bittersweet.

Regulatory Considerations

It is a violation of state and federal laws to transport designated regulated articles outside of a quarantined area. USDA Animal Plant Health Inspection Service (APHIS) and the Department of Agriculture, Trade and Consumer Protection (DATCP) are responsible for designating the quarantined area and determining what materials will be regulated. Movement of regulated articles may be allowed under certain circumstances; details of exceptions are provided in a compliance agreement, which is issued by USDA APHIS.

BMP 9.1: PRIOR TO TRUCKING, IMPLEMENT MITIGATION STRATEGIES TO REDUCE THE RISK OF TRANSPORTING HIGHLY DAMAGING INVASIVE INSECT AND DISEASE SPECIES WHEN PRESENT, TO THE EXTENT PRACTICAL.



Considerations:

- a. This BMP does not include invasive plant species.
- b. Practical mitigation strategies to minimize the risk of transporting highly damaging invasive species should be discussed during the planning process and considered for inclusion in the management plans, prescriptions, timber sale prospecti, and contract language.
- c. Mitigation activities should focus on site- and threatspecific activities that reduce the risk of transporting invasive species.





Be aware of all state and federal quarantine rules related to transportation of regulated articles out of a quarantined area.

.



- d. Examples of mitigation strategies are listed in Table 2. Strategies for a particular invasive species may be appropriate for application on a broad-scale, for a specific site only or not at all.
- e. Effectively reducing the risk of transporting invasive species requires the cooperation of foresters, landowners, loggers, and purchasers of raw products.
- f. Mitigation strategies begin in the planning phases and include numerous steps: scouting (BMP 3.2), planning of invasive species management strategies (BMP 3.4), training in identification of invasive species (BMP 4.1), and timing of control treatments (BMP 4.2).

Invasive Species	Possible Mitigation Strategies
Conifer bark beetles (<i>lps</i> spp.)	If harvesting conifers during April-September, transport conifer logs away from the residual conifer stand within four weeks of harvest to avoid the build-up of bark beetle populations in the freshly cut log and reinfestation of the residual stand.
Annosum root rot (<i>Heterobasidion annosum</i>)	If working in a stand of conifers known to be infected with Annosum root rot, leave infested material on the site to limit the movement of disease. This material is typically dying or in a state of decline.
Oak wilt (<i>Ceratocystis fagacearum</i>)	Oak trees that have been killed from oak wilt will produce an infectious spore stage the spring or summer of the year following death. This "infectious material" can be the source of a new introduction of oak wilt.
	Oak that is killed by oak wilt and may still produce the infectious spore stage should not be transported into counties where oak wilt has not been confirmed.
	If transporting oak that could produce a spore stage (infectious material), consider either utilizing (removing bark and jacket wood) from infected trees before spores can be formed (spring of year following death) or leaving recently-killed trees on site.
	Oak trees killed from oak wilt that have loose or sloughing bark are not infectious and do not require any special treatment.



Wisconsin's Forestry BEST MANAGEMENT PRACTICES For Invasive Species


Appendices

APPENDIX A: Brief Overview of	
Control Methods.	. 57
APPENDIX B	FO
Regulations APPENDIX C	. 39
Resources	. 61
APPENDIX D Financial Assistance	
for Controlling Invasives	. 69
APPENDIX E References	. 73
• APPENDIX F Glossary	. 77
APPENDIX G Species Lists/Factsheets	
for Highly Damaging Invasive Species	. 79
• APPENDIX H Species Recommended for Revegetation	. 79
APPENDIX I Working List of Terrestrial	
Invasive Plant Species	. 79
APPENDIX J List of RMPs	79

Table 2:

Examples of invasive forest insects and diseases and possible

risk of long-range transportation.



APPENDIX A: Brief Overview of Control Methods

Manual control techniques include activities such as hand-pulling, digging, flooding, mulching, burning, removal of alternate hosts, and manual destruction or removal of nests, egg masses or other life stages. These techniques work best on small populations or in areas where chemicals or motorized equipment cannot be used. Manual control efforts must be persistent and several treatments may be needed to reduce or eliminate the target population. If infestations are too pervasive, manual control may become labor intensive and thus not economically feasible.

Mechanical control techniques include hoeing, cutting, girdling, tilling, mowing, chopping and constructing barriers using tools or machines. These techniques are most useful in areas with large infestations where terrain does not create safety or equipment issues. Repeated mowing or cutting of invasive plants can weaken the population by depleting root reserves and preventing flowering; however, mechanical control is typically most effective when used in conjunction with herbicide treatments. If infestations are small, the cost of mechanical control is usually relatively low, and when combined with other treatments it can be very effective. However, cutting large populations of woody invasive plants can become labor and resource intensive.

Chemical control refers to the use of pesticides, and for all practical purposes, some invasive organisms cannot be controlled without the use of pesticides. There are many kinds of herbicides, insecticides, and fungicides, and not all of them will be appropriate for every situation. The choice of pesticide depends on the target population, stage of growth, the presence of desirable species that may be affected, the proximity of water resources and environmental conditions. Additionally, there may be some areas where chemical control is inappropriate, for example if rare species are present. Pesticides must always be applied in accordance with the label. Landowners should possess the proper equipment and the knowledge to safely apply chemicals or hire a licensed applicator. Proper personal protection gear should be used, and materials to contain spills should be kept close by. Major invasive plant infestations may require complete stand removal, using herbicides to remove the invasives after harvest, and establishing a plantation of native tree species.

Biological control refers to the use of animals, fungi, or diseases to control invasive populations. Control organisms usually come from the native range of the target species, and require a period of study to ensure that they will remain specific to the target population, and will not harm native species, crops, or other ornamental species. Biological control typically does not eliminate the invasive species, and usually takes several years to show results. However, biological control has been effective for some species. Examples include the *Galerucella* beetle which has been used with some success to control the European perennial purple loosestrife (*Lythrum salicaria*), and two species of parasitic wasp (*Agathis pumila* and *Chrysocharis laricinellae*) which were introduced to control larch casebearer (*Coleophora laricella*) infestations in tamarack.

Cultural Control is the manipulation of forest structure and composition to control invasive species or the alteration of the stand so that effects will be limited if invasion occurs. Trees that are potentially susceptible host species can be reduced as a component of the stand, thus limiting population outbreaks of insects and disease-causing organisms. Alternately, species that are resistant to invasive insects and diseases may be planted instead of nonresistant species. Other examples of cultural control activities include maintaining a level of canopy closure that impedes shade intolerant invasive species, or developing advanced regeneration that can compete with invasive plants before removing the overstory. For drastically disturbed sites, cultural control may include the replacement or restoration of the plant community through cultivation—cutting, tilling, re-seeding, fertilizing, and irrigating—to reduce the weed seed bank prior to planting desirable species and prevent or reduce future weed infestations.

APPENDIX B: Regulations

Invasive Plant Statutes and Codes

Wisconsin Statutes http://www.legis.state.wi.us/rsb/stats.html

See left navigation area to search for a specific Statute in the website's *Infobase* or go to a Statute Chapter.

15.34 Department of natural resources; creation. 15.347 Same: councils.

(18) INVASIVE SPECIES COUNCIL History: 1973 c.74; 1991 a.316; 2001 a.16.

23.22 Invasive species.

Cross Reference: See also ch. NR 198, Wis. adm. code. **History:** 2001 a. 109 ss. 72t, 72xd; 2003 a. 33.

23.235 Nuisance weeds.

History: 1987 a. 41; 1999 a. 150 s. 616; Stats. 1999 s. 23.235; 2001 a. 16; 2001 109 ss. 72td to 72wj.

26.02 Council on forestry. History: 2001 a. 109.

28.04 Management of state forests. History: 1995 a. 257.

Cross Reference: See also ch. NR 44 and s. NR 1.24, Wis. adm. code.

66.0407 Noxious weeds.

History: 1975 c. 394 s. 12; 1975 c. 421; Stats. 1975 s. 66.96; 1983 a. 112, 189; 1989 a. 56 s. 258; 1991 a. 39, 316; 1997 a. 287; 1999 a. 150 ss. 617 to 619; Stats. 1999 s. 66.0407.

94.38 Agricultural and vegetable seeds; definitions.

History: 1975 c. 39, 308; 1983 a. 189; 1985 a. 138; 1993 a. 112.

94.39 Seed labeling requirements. History: 1975 c. 39, 308; 1985 a. 138.

94.41 Prohibitions. History: 1973 c. 194, 195; 1985 a. 138; 1993 a. 492.

94.45 Powers and authority of the department [Department of Agriculture]. **History:** 1975 c. 39, 308; 1983 a. 189 s. 329 (20). **Cross Reference:** See also ch. ATCP 20, Wis. adm. code.

Administrative Code <u>http://www.legis.state.wi.us/rsb/code.htm</u> See left navigation area to search for a specific Statute in the website's *Infobase* or go to a Code Chapter (look under "NR Natural Resources".) <u>http://www.legis.state.wi.us/rsb/code/codtoc.html</u>

NR 150.025 Policy.

History: Register, February, 1981, No. 302, eff. 3-1-81; renum. (2) (g) and (h) to be (2) (h) and (i), cr. (2) (g), Register, February, 1984, No. 338, eff. 3-1-84; am. (2) (e), Register, January, 1987, No. 373, eff. 2-1-87.

NR 1.211 Cooperative forestry policy. History: Cr. Register, July, 1989, No. 403, eff. 8-1-89.

NR 40 Invasive species identification, classification and control. History: CR 08-074: Cr. Register, August, 2009, No. 644, eff. 9-1-09.

NR 44.04 Master plan development, adoption and public involvement. History: Cr. Register, August, 1996, No. 488, eff. 9-1-96.

Insects and Diseases Statutes

Wisconsin Statutes http://www.legis.state.wi.us/rsb/stats.html See left navigation area to search for a specific Statute in the website's Infobase or go to a Statute Chapter: http://www.legis.state.wi.us/rsb/Statutes.html

Wisconsin Statutes that apply to the Wisconsin DNR:

26.30 Forest insects and diseases; department jurisdiction; procedure. History: 1977 c. 29 s. 1650m (1): 1979 c. 32 s. 92 (9): 1979 c. 110 s. 60 (11): 1983 a. 189: 1985 a. 13; 1991 a. 316; 2003 a. 33, 57. Cross Reference: See also s. NR 47.910, Wis. adm. code.

Wisconsin Statutes that apply to the Department of Agriculture. Trade and Consumer Protection (WDATCP):

94.01 Plant inspection and pest control authority. History: 1975 c. 394 s. 18; Stats. 1975 s. 94.01. Cross Reference: See also ch. ATCP 21, Wis. adm. code.

94.02 Abatement of pests.

History: 1975 c. 394ss. 5, 19; 1975 c. 421; Stats. 1975 s. 94.02; 1977 c. 418; 1981 c.20.

94.03 Shipment of pests and biological control agents; permits. History: 1975 c. 394 ss. 6, 17; 1983 a. 189 s. 329 (20).

94.10 Nursery stock; inspection and licensing.

History: 1975 c. 394 ss. 20, 22; 1975 c. 421; Stats. 1975 s. 94.10; 1983 a. 189; 1989 a. 31: 1993 a. 16: 1995 a. 27: 1999 a.9.

94.685 Pesticides; licensing of dealers and distributors of restricted-use pesticides.

History: 1987 a. 27: 1991 a. 269: 1993 a. 16, 490: 1997 a. 27.

Cross Reference: See also chs. ATCP29, 30, and 31 and ss. ATCP 160.19 and 160.21, Wis. adm. code.

94.69 Pesticides; rules.

History: 1975 c. 94s. 91 (10): 1977 c. 106: 1983 a. 410: 1997 a. 27, 237. Cross-reference: See s. 94.709 for prohibition of use of DDT and exceptions to the prohibition.

Cross Reference: See also chs. ATCP 29, 30, and 31 and ss. ATCP 160.19 and 160.21. Wis. adm. code.

Wisconsin Statutes that apply to both the Department of Agriculture, Trade and Consumer Protection (DATCP) and the Wisconsin DNR:

146.60 Notice of release of genetically engineered organisms into the environment.

History: 1989 a. 15; 1993 a. 213; 1995 a. 27 s. 9126 (19); 1997 a. 283; 2001 a. 109.

APPENDIX C: Resources

- 1. Invasive Plants
- 2. Invasive Plant Lists
- 3. Invasive Insects and Diseases
- 4. Invasive Insect and Disease Lists
- 5. All Invasives
- 6. General Invasive Plant Management
- 7. Cooperative Weed Management Areas (CWMAs)
- 11. Herbicide

10. Prescribed Fire

8. Biocontrol

9. Grazing

- 12. Early Detection and Rapid Response
- 13. Prioritizing Management
- 14. General Sites of Interest

1. Invasive Plants (See also All Invasives):

Center for Invasive Plant Management (CIPM). http://www.weedcenter.org This web site provides information on invasive plant identification, biology, and impacts of invasive species. It also includes links to a resource guide, weed control methods, and invasive plant management online textbook.

Great Lakes Indian Fish and Wildlife Commission (GLIFWC)-Exotic Plant Information Center. http://www.glifwc.org/invasives/ This site features a searchable database of invasive species accounts. It also provides distribution maps, educational materials, and a slide library.

Invasive Plants Association of Wisconsin (IPAW). http://www.ipaw.org The mission of IPAW is to promote better stewardship of the natural resources of Wisconsin by advancing the understanding of invasive plants and encouraging the control of their spread. Their web site offers a photo gallery, invasive species list, educational resources, news and events, and more.

Midwest Invasive Plant Network (MIPN). <u>http://www.mipn.org/</u> This organization's mission is to reduce the impact of invasive plant species in the Midwest. The web site provides information on prevention, early detection and rapid response, control and management, education, research, and more.

Plant Conservation Alliance (PCA)—Weeds Gone Wild, Alien Plant Invaders of Natural Areas. http://www.nps.gov/plants/alien/ This web site provides a list of invasive plants in the US, background information on the threats and impacts of invasive species, fact sheets, and relevant links.

The Nature Conservancy (TNC)—Invasive Species Plant Summaries. http://www. imapinvasives.org/GIST/ESA/index.html Elemental Stewardship Abstracts are no longer maintained but still provide good information on invasive plants.

University of Wisconsin-Green Bay Herbarium-Invasive Plants of Wisconsin. http://www.uwgb.edu/biodiversity/herbarium/invasive_species/invasive_plants01.htm The site includes photos, description and distribution maps of invasive plants.

University of Wisconsin Herbarium. http://www.botany.wisc.edu/wisflora The Herbarium's web site is fully searchable for Wisconsin's vascular plant species. It includes photos, habitat information, distribution maps, and herbarium specimen data.

University of Wisconsin-Steven Point Freekmann Herbarium. <u>http://wisplants.uwsp.edu/VascularPlants.html</u> This web site is searchable for Wisconsin's vascular plants species. It includes photos, habitat information, and distribution maps.

2. Invasive Plant Lists:

Chequamegon-Nicolet National Forest—Invasive Plants of Immediate Concern. http://www.fs.fed.us/r9/cnnf/natres/nnis/species_list.html

Invasive Plant Association of Wisconsin (IPAW)—Working List of Invasive Plants in Natural Plant Communities and Wild Areas of the State. <u>http://www.ipaw.org/list/list1.htm?n0</u>

USDA Forest Service—Invasive Plants Field and Reference Guide: An Ecological Perspective of Plant Invaders of Forests and Woodlands. <u>http://www.na.fs.fed.us/pubs/</u> <u>misc/ip/ip_field_guide.pdf</u>

USDA PLANTS Database—Invasive and Noxious Weeds. <u>http://plants.usda.gov/java/noxiousDriver</u> This database provides information about the vascular plants, mosses, liverworts, hornworts, and lichens of the US, including invasive plants. It includes species distribution, characteristics, species abstracts, images, references and links to more information.

Wisconsin DNR—Invasive Plant Species. http://dnr.wi.gov/invasives/plants.asp

Wisconsin DNR—Program Feasibility Study: Invasive Plants in Forests Plants Currently a Problem in Wisconsin's Forests (p.6-12). <u>http://dnr.wi.gov/org/land/</u> forestry/Publications/pdf/InvasivePlantStudy.pdf

Wisconsin DNR—Invasive Species Identification, Classification and Control Rule – NR 40. <u>http://dnr.wi.gov/invasives/classification/</u>

Wisconsin DNR—Target Invasive Plants of the Future. <u>http://dnr.wi.gov/invasives/</u><u>futureplants/target.htm</u>

3. Invasive Insects and Diseases (See also All Invasives):

Department of Agriculture Trade and Consumer Protection (DATCP). <u>http://www.datcp.</u> <u>state.wi.us/core/insectspesticides/insectspesticides.jsp</u> DATCP is responsible for the prevention, introduction and spread of plant pests. This web page provides information on specific pests, rules, firewood restrictions, and firewood dealer certification.

Department of Agriculture Trade and Consumer Protection (DACTP)—Wisconsin Pest Bulletin. <u>http://pestbulletin.wi.gov/index.jsp</u> The most relevant links are: Nursery and Forest, Exotic Pest of the Week, and DATCP Contacts.

Emerald Ash Borer: What you need to know. <u>http://www.emeraldashborer.info/</u> This web site is part of a multi-state effort to provide the latest information about EAB to the public.

National Agricultural Pest Information System (NAPIS)—Pest Tracker: <u>http://ceris.</u> <u>purdue.edu/napis/</u> This web site has links to state information, pest information, survey maps and publications. Information presented here is derived, in part, from the National Agricultural Pest Information System (NAPIS), an agricultural pest tracking and database sponsored by the USDA Animal and Plant Health Inspection Service (APHIS) and Plant Protection and Quarantine (PPQ) Cooperative Agricultural Pest Survey, (CAPS). *The Exotic Forest Pest Information System for North America*. <u>http://spfnic.fs.fed.</u> <u>us/exfor/index.cfm</u> This web site contains a database of invasive insects, mites, and diseases with background information for each pest.

USDA Animal Plant Health Inspection Service (APHIS). <u>http://www.aphis.usda.gov/plant health/</u> APHIS safeguards agriculture and natural resources from the risks associated with the entry, establishment, or spread of animal and plant pests. The site has links to information on specific plant pests, pest detection and identification information, and plant protection and quarantine manuals.

USDA Forest Service—North Central Research Station: Emerging Forest Insect Pests. <u>http://www.ncrs.fs.fed.us/4501/focus/emerging_pests/</u> The North Central Research Station web site provides information on exotic forest insects, describes current research, and features publications and maps for a 20-state region spanning the Midwest and Northeast.

Wisconsin Gypsy Moth. <u>http://www.gypsymoth.wi.gov/</u> The Wisconsin Gypsy Moth site has information on predicting defoliation, management options, identification, and life cycle and includes the phone number for the Gypsy Moth Information Line.

Wisconsin's Emerald Ash Borer Resource. <u>http://emeraldashborer.wi.gov/</u> This site includes information on surveys, detection, and management, and includes an e-mail-address and phone number to report suspected infestations.

4. Invasive Insect and Disease Lists:

The Nature Conservancy (TNC)—Invasive Species Initiative Regional List of Pests, 2004 (scroll down to Midwest region, but note that this covers from MI to ND, south to TX). <u>http://www.invasive.org/gist/products/gallery/regionlist.html</u>

USDA Forest Service—Invasive Species Program Web pages. <u>http://www.fs.fed.us/</u>invasivespecies/species/index.shtml

USDA Forest Service—North Central Research Station. <u>http://www.ncrs.fs.fed.</u> us/4501/focus/emerging_pests/

Wisconsin DNR—Forest Health Protection Unit Annual Report: Forest Health Conditions in Wisconsin, 2005. <u>http://dnr.wi.gov/org/land/forestry/fh/pdf/</u><u>AnnualReport2005.pdf</u>

Wisconsin DNR—Invasive Species Identification, Classification and Control Rule – NR 40. <u>http://dnr.wi.gov/invasives/classification/</u>

5. All Invasives:

National Invasive Species Council's Definition of Invasive Species. <u>http://www.invasivespeciesinfo.gov/docs/council/isacdef.pdf</u>

National Invasive Species Management Plan. <u>http://www.invasivespeciesinfo.gov/</u>council/nmp.shtml

62

APPENDIX C

The Nature Conservancy (TNC)—*Global Invasive Species Team.* <u>http://tncweeds.</u> <u>ucdavis.edu</u> This web site is no longer maintained by the Nature Conservancy but it is archived on various other web sites. It provides many resources designed to help conservationists deal most effectively with invasive species. It provides links to an introduction on invasive species management, planning and strategy, control methods, photo archive and more.

USDA Forest Service—Invasive Species Program. <u>http://www.fs.fed.us/invasivespecies</u> This web site serves as a portal to Forest Service invasive species information and related management and research activities across the agency and with partners. The program's goal is to reduce, minimize, or eliminate the potential for introduction, establishment, spread, and impact of invasive species across all landscapes and ownerships.

Wisconsin Council on Invasive Species. <u>http://dnr.wi.gov/invasives/iscouncil.htm</u> This site includes a link to the comprehensive state management plan.

Wisconsin DNR. <u>http://dnr.wi.gov/invasives</u> The Invasive Species web page provides links to invasive species information including a photo gallery, complete plant and animal invasive species lists, and information on managing invasive species populations.

6. General Invasive Plant Management:

Center for Invasive Plant Management (CIPM)—Weed Control Methods. <u>http://www.</u> weedcenter.org/management/control.htm The Weed Control Methods web page offers information and links on the following control techniques: biocontrol, grazing, herbicides, mechanical and prescribed burning.

Department of Conservation and Natural Resources Invasive Exotic Plant Tutorial for Natural Land Managers. Invasive Exotic Plants in Pennsylvania List. <u>http://www.dcnr.state.pa.us/forestry/invasivetutorial/List.htm</u> Although this site is for Pennsylvania most of the species featured are also invasive in Wisconsin. The site provides links to fact sheets and management and control recommendations.

Garlic mustard (Alliaria petiolata)—Guide for identifying and controlling. http://www.for-wild.org/download/garlicmustard.pdf

Illinois Nature Preserve Management Guidelines. <u>http://dnr.state.il.us/INPC/</u><u>Management_guidelines.htm</u> The information presented gives guidance to landowners, managers, custodians and stewards of sites in the Illinois Nature Preserve Programs on control methods for common invasives.

Invasive Plants of the Upper Midwest by Elizabeth J. Czarapata. This book is a comprehensive, fully-illustrated guide to the identification and control of invasive plant species. Available for purchase at <u>www.ipaw.org</u>.

Plant Conservation Alliance (PCA)—Alien Plant Invaders of Natural Areas. <u>http://www.nps.gov/plants/alien/factmain.htm</u> This web site features illustrated, easy-to-read fact sheets on select invasive plants with native ranges; plant descriptions; ecological threats; US distributions and habitats; background of introductions; plant reproduction and dispersal; management approaches; alternative native plants; and other useful information.

Shaw Nature Reserve Native Landscaping Manual—Chapter Three-Control and Identification of Invasive Species: A Management Guide for Missouri <u>http://www.shawnature.org/nativeland/NativeLandscapingManual/ChapterThree.aspx</u> This manual describes mechanical and chemical control methods and revegetation. Includes good photos that illustrate management.

The Nature Conservancy (TNC)—Weed Control Methods Handbook: Tools and Techniques for Use in Natural Areas. <u>http://www.invasive.org/gist/handbook.html</u> The handbook provides detailed information on the use of manual and mechanical techniques, grazing, prescribed fire, biocontrol, and herbicides for use in controlling invasive species in natural areas.

USDA Forest Service—Invasive Species Program, Control and Management. http://www.fs.fed.us/invasivespecies/controlmgmt/index.shtml This page provides links for more information on research, management planning, forest service activities, and pest-specific control and management.

US DA Forest Service—Dangerous Travelers: Controlling Invasive Plants along America's Roadsides (Video). <u>http://www.fs.fed.us/invasivespecies/</u> The video outlines the best management practices that road crews should be following in their dayto-day operations. This is the first in a series on "Best Management Practices for Invasive Species Prevention." The video can also be ordered on DVD by contacting: USDA Forest Service; San Dimas Technology and Development Center; 444 East Bonita Avenue; San Dimas, CA 91773; (909) 599-1267

7. Cooperative Weed Management Areas (CWMAs):

A Cooperative Weed Management Area is a partnership of federal, state, and local government agencies; tribes; individuals; and other interested groups that manage invasive plants in a defined geographic area. CWMAs are local organizations that provide a mechanism for sharing invasive plant management resources across jurisdictional boundaries in order to achieve widespread invasive plant prevention and control. CWMAs operate under a formal agreement to ensure long-term, on-going resource-sharing and collaboration.

- Midwest Invasive Plant Network <u>http://mipn.org/cwma.html</u> Local Midwest resources for starting a CWMA.
- Invasive Plant Association of Wisconsin <u>www.ipaw.org</u> The most up-to-date list of CWMAs in Wisconsin.
- Center for Invasive Plant Management <u>www.weedcenter.org</u> Information and resources on how to start a CWMA.

8. Biocontrol:

Cornell University—Biological Control: A Guide to Natural Enemies in North America. <u>http://www.nysaes.cornell.edu/ent/biocontrol/</u> This web site provides photographs and descriptions of biocontrol agents of insect, disease and weed pests in North America.

Invasive Plants of the Eastern U S—Biological Control of Invasive Plants in the Eastern United States. (USDA Forest Service Publication FHTET-2002-04, 413 p.) <u>http://www.invasive.org/eastern/biocontrol</u> This web site serves as a reference guide for field workers and land managers concerning the historical and current status of the biological control of select invasive plants in the eastern United States.

9. Grazing:

University of Idaho Rangeland Ecology and Management—Targeted Grazing: A Natural Approach to Vegetation Management and Landscape Enhancement. <u>http://</u><u>www.cnr.uidaho.edu/rx-grazing/Handbook.htm</u> The handbook outlines the basics of applying targeted grazing for vegetation management. It represents a compilation of the latest research on harnessing livestock to graze targeted vegetation in ways that improve the function and appearance of a wide variety of landscapes.

10. Prescribed Fire:

California Invasive Plant Council—The Use of Fire as a Tool for Controlling Invasive Plants. <u>http://www.cal-ipc.org/ip/management/UseofFire.pdf</u> This document contains information on the following: planning and implementing prescribed burns, control of invasive plants with prescribed fire, using prescribed burning in integrated strategies, effects of fire on plant communities, effects of fire on chemical, physical, and biotic properties of soil.

Center for Invasive Plant Management (CIPM)—*Fire As a Tool For Controlling Nonnative Invasive Plants.* <u>http://www.weedcenter.org/management/burning_weeds.</u> <u>pdf</u> This review focuses on the intentional use of fire, alone or integrated with other methods, to control exotic plants in North America.

The Nature Conservancy (TNC)—Fire Management Manual. <u>http://www.</u> <u>tncfiremanual.org/index.htm</u> The manual serves as the Conservancy's guiding document on all aspects of wildland fire management.

USDA Forest Service—Fire Effects Information System (FEIS). (<u>http://www.fs.fed.</u> <u>us/databas/feis/</u>). FEIS features a searchable database that summarizes and synthesizes research about living organisms in the United States—their biology, ecology, and relationship to fire.

Wisconsin Prescribed Fire Council. <u>http://www.prescribedfire.org/index.html</u> The Wisconsin Prescribed Fire Council strives to make the use of prescribed fire in Wisconsin safer and more accepted for all practitioners. The site provides information and links on government relations, liability, training, weather, and fire implementation.

11. Herbicide:

Department of Agriculture Trade and Consumer Protection (DATCP)—Pesticide Database Searches. <u>http://www.kellysolutions.com/wi/</u> Use this site to search for registered pesticide products, the companies that sell and use pesticides, and the people that apply them.

Herbicide safety information—Material Data Safety (MDS) sheets and product labels. <u>http://www.cdms.net/LabelsMsds/LMDefault.aspx?t=</u>.

The Nature Conservancy (TNC)—Safe Herbicide Handling in Natural Areas: A Guide for Land Stewards and Volunteer Stewards. <u>http://www.invasive.org/gist/products/library/herbsafe.pdf</u>

The Nature Conservancy (TNC)—Upkeep and Maintenance of Herbicide Equipment: A guide for natural area stewards. <u>http://www.invasive.org/gist/products/library/</u> <u>herbupkeep.pdf</u>

12. Early Detection and Rapid Response:

iMapInvasives: Geotracking invasive exotic species. <u>http://imapinvasives.org/index.</u> <u>html</u> A consortium developed an on-line GIS-based invasive species mapping tool designed to aid in Early Detection and Rapid Response efforts. The site allows one to display maps and query by invasive species or contributing organization. Currently the site has only sample plant data for the state of New York. Long-term goals for the site include seeking participation of additional states and/or provinces.

National Biological Information Infrastructure (NBII)—National Framework for Early Detection, Rapid Assessment, and Rapid Response to Invasive Species. <u>http://159.189.176.5/portal/community/Communities/Ecological_Topics/</u><u>Invasive_Species/Early_Detection,_Rapid_Response_(EDRR)</u>/ This framework includes seven main components: 1) identification and validation, 2) reporting, 3) expert verification, 4) occurrence databases, 5) rapid assessment, 6) planning, 7) rapid response.

The North American Weed Management Association. <u>http://www.nawma.org/</u> The North American Weed Association has developed a data collection standard for invasive plant monitoring in the western United States and it has been adopted by several federal agencies, including US Forest Service and the National Park Service. At the home page, scroll down to "Mapping Standards" link.

USDA Forest Service—The Early Warning System for Forest Health Threats in the United States. <u>http://www.fs.fed.us/foresthealth/publications/EWS_final_draft.pdf</u> This is a monitoring framework for early detection and response to environmental threats (e.g., insects, diseases, invasive species, and fire) to forest lands. The framework is based on the following steps: 1) identify potential threats, 2) detect actual threats, 3) assess impacts, and 4) respond.

Wisconsin DNR / University of Wisconsin-Madison Herbarium—Invasive Plants of the Future. <u>http://dnr.wi.gov/invasives/futureplants/</u> This monitoring and early reporting project has three main goals: 1) identify and report populations of highrisk early-stage target weed species in Wisconsin; 2) eliminate or contain those populations before they spread; and 3) coordinate long-term monitoring of occurrence sites. All land managers are encouraged to participate in this program.

13. Prioritizing Management:

Animal and Plant Health Inspection Service (APHIS)—Weed-Initiated Pest Risk Guidelines for Qualitative Assessments. <u>http://www.aphis.usda.gov/plant health/plant pest info/</u><u>weeds/downloads/wra.pdf</u> This document provides a template for conducting pest risk analysis: initiating the process by identifying a pest that may qualify as a quarantined pest, and/or pathways that may allow introduction or spread of a quarantine pest; and assessing pest risk (determining which pests are quarantine pests, characterized in terms of likelihood of entry, establishment, spread, and economic importance.)

NatureServe—An Invasive Species Assessment Protocol: Evaluating Non-Native Plants for Their Impacts on Biodiversity. <u>http://www.natureserve.org/library/</u><u>invasiveSpeciesAssessmentProtocol.pdf</u> The Invasive Species Assessment Protocol was developed as a tool for assessing, categorizing, and listing non-native invasive vascular plants according to their impact on biodiversity in a large area such as a nation, state or province, or ecological region. This protocol is designed to make the process of assessing and listing invasive plants objective and systematic.

14. General Sites of Interest:

University of Wisconsin Extension. <u>http://www.uwex.edu/locations/</u> The Extension has offices in every county in Wisconsin.

University of Wisconsin Forestry Extension. <u>http://www.forest.wisc.edu/extension/</u><u>index.html</u> This site has publications, internet resources, and other materials related to forests, their management, and the wood products industry in Wisconsin. It includes a link to the popular Forestry Facts series.

Wisconsin DNR—List of Native Plant Nurseries and Restoration Consultants in Wisconsin. <u>http://dnr.wi.gov/org/land/er/plants/nurseries.htm</u> The list includes nurseries within 100 miles of Wisconsin that may be able to provide native seed and/ or plants for your projects. Consultants provide services such as design, landscape installation, and maintenance services including prescribed burning.

Wisconsin DNR-State Nursery Program.

<u>http://dnr.wi.gov/forestry/nursery/</u> The Wisconsin DNR operates three forest tree nurseries: the Wilson State Nursery in Boscobel, the Griffith State Nursery in Wisconsin Rapids, and the Hayward State Nursery in Hayward. Trees are sold for reforestation, wildlife habitat, and erosion control purposes.

Wisconsin Family Forests (WFF). <u>http://www.wisconsinfamilyforests.org/</u> This organization is a non-profit that works with professional wildlife managers, foresters and experienced woodland owners who act as advisors to other forest owners.

Wisconsin Forest Management Guidelines. (Wisconsin DNR Publication PUB-FR-226 200, 306 p.) <u>http://www.dnr.state.wi.us/forestry/publications/Guidelines/toc.htm</u> The Guidelines serve as a practical reference guide to responsible resource management.

Wisconsin Prescribed Fire Council. <u>http://www.prescribedfire.org/index.html</u> The Wisconsin Prescribed Fire Council strives to make the use of prescribed fire in Wisconsin safer and more accepted for all practitioners. The site provides information and links on government relations, liability, training, weather, and fire implementation.

Wisconsin Woodland Owners Association (WWOA). <u>http://wisconsinwoodlands.org</u> This organization is a nonprofit educational organization established to advance the interests of woodland owners and the cause of forestry, develop public appreciation for the value of Wisconsin's woodlands and their importance in the economy and overall welfare of the state, foster and encourage wise use and management of Wisconsin's woodlands for timber production, wildlife habitat and recreation, and educate those interested in managing Wisconsin's woodlands.

APPENDIX D: Financial Assistance for Controlling Invasives

Invasive Plants:

Conservation Reserve Program (CRP)

CRP is a federal program administered by the Farm Service Agency (FSA) with Natural Resources Conservation Service (NRCS) and Wisconsin DNR providing technical advice. It is an annual payment program based on bids submitted by the landowner, offering a 50% cost-share for establishing ground cover and agreeing not to farm the land. Cost sharing is available for plan preparation, tree planting, wildlife planting, grass establishment, erosion control structures, and stream buffers. For more information, go to: <u>http://www.wi.nrcs.usda.gov/programs/crp.html</u>.

Conservation Technical Assistance (CTA)

The CTA Program provides the technical capability, including direct conservation planning, design, and implementation assistance, that helps people plan and apply conservation on the land. This assistance is provided to individuals, groups, and communities who make natural resource management decisions on private, tribal, and other non-federal lands. NRCS, through the CTA Program, provides conservation technical assistance that addresses natural resource conservation issues at the local level that are of state and national concern. For more information, go to: <u>http://www.nrcs.usda.gov/programs/cta/</u>.

Cooperative Conservation Partnership Initiative (CCPI)

CCPI is a voluntary program established to foster conservation partnerships that focus technical and financial resources on conservation priorities in watersheds and air sheds of special significance. Applicants must be a State or local agency, Federally-recognized Indian tribe, or non-governmental organization that has a history of working with agricultural producers. Individuals, private businesses, and Federal agencies, while not eligible to apply for CCPI funds, are invited to participate as partners in CCPI projects. For more information contact Tom Sommer, CCPI Program Manager, (202) 205-4211 (thomas.sommer@wdc.usda.gov). Additional information is available at: <u>http://www.nrcs.usda.gov/programs/cpi/</u>.

Cooperative Forest Health Management Program

This is a US Department of Agriculture (USDA) grant and partnership program to fund weed management activities on state and private forest lands. Eligible entities include Cooperative Weed Management Areas, states, and non-profit organizations. This program requires a 50% match. For more information contact Rob Mangold at (703) 605-5340 or rmangold@fs.fed.us.

Cooperative Invasive Plant Program

The Cooperative Invasive Plant Program is administered by the USDA Forest Service (Forest Health Protection). It provides 50% match to State Agricultural and Forestry Agencies to fund weed management activities on State and private forested lands. For more information contact Rob Mangold at (703) 605-5340 or rmangold@fs.fed.us.

68

APPENDIX D

Environmental Quality Incentives Program (EQIP)

EQIP is a federal program administered by the Natural Resources Conservation Service (NRCS), with Wisconsin DNR Division of Forestry providing technical advice for forested lands. This program provides up to a 75% cost share, with 65% of funds allocated to priority areas and the remainder available statewide. Contracts are for five or ten years. Maximum cost shares set by the program are currently \$10,000 annually and \$50,000 per contract. Cost sharing is available for tree planting, ecosystem management including prescribed burning and brush management, erosion control, agricultural waste management, and stream buffers. For more information, go to: http://www.wi.nrcs.usda.gov/programs/eqip.html.

Forest Land Enhancement Program (FLEP)

FLEP was authorized by the 2002 Farm Bill, but was not re-funded in 2004, so funding under this program is not currently available. It replaced the Stewardship Incentives Program (SIP) and the Forestry Incentives Program (FIP). FLEP provided technical, educational, and cost share assistance to non-industrial private forest landowners. There is a possibility that it may be reauthorized in future Farm Bills.

Landowner Incentive Program (LIP)

LIP is funded by the US Fish and Wildlife Service and administered by the Wisconsin DNR Bureau of Endangered Resources. The program helps private landowners by providing financial and technical assistance to manage and restore habitat for at-risk species on their land. At-risk species include rare and declining plants and animals in Wisconsin such as those that are listed as endangered or threatened, special concern or species of greatest conservation need. LIP provides up to 75% of the project cost for eligible projects. The maximum cost share is \$25,000. Potential projects include conducting prescribed burns, planting native vegetation, and controlling invasive and woody species. For more information, go to: http://dnr.wi.gov/org/land/er/wlip/.

National Fish & Wildlife Foundation Pulling Together Initiative (PTI)

PTI applications are accepted from private non-profit (501) (c) organizations, local, county, and state government agencies, and from field staff of federal government agencies. Individuals, for-profit businesses, and USDA staff are not directly eligible to receive PTI grants, but are encouraged to work with eligible applicants to develop and submit applications to PTI. Proposals may be submitted that describe initiatives to prevent, manage, or eradicate invasive and noxious plants through a coordinated program of public/private partnerships; and that increase public awareness of the adverse impacts of invasive and noxious plants. For more information, see: <u>http://www.nfwf.org</u>.

National Fish & Wildlife Foundation Upper Mississippi River Watershed Fund (UMRWF)

UMRWF is a partnership between the USDA Forest Service and the National Fish and Wildlife Foundation that provides grants for forest stewardship and watershed restoration in the Upper Mississippi River drainage. Eligible applicants include non-profit 501 (c) organizations, local, and state units of government. In particular the UMRWF will support projects that address: conservation of priority forest areas, loss of migratory bird habitat, regeneration of bottom land hardwoods, enhancement of water quality and aquatic habitat, and outreach and education. For more information, go to: <u>http://www.nfwf.org</u>.

Partners for Fish and Wildlife (PFW)

The US Fish and Wildlife Service PFW program provides technical and financial assistance to private landowners who voluntarily restore wetlands and other fish and wildlife habitats on their lands. A dollar-for-dollar cost-share, although not a program requirement, is sought on a project-by-project basis. Up to 100-percent funding for habitat restoration projects is available through the Service and its partners. Landowners agree to maintain the restored habitats for no less than 10 years, but otherwise retain full control of their lands. For more information, go to: http://www.fws.gov/partners.

State Wildlife Grant

The State Wildlife Grants program is designed to assist states by providing federal funds for developing and implementing programs that benefit wildlife (including fish and invertebrates) and their habitats. This funding is intended to supplement, not duplicate existing fish and wildlife programs. Funding in the program is provided for species with the greatest conservation need, species indicative of the diversity and health of the state's wildlife, and low and declining populations as deemed appropriate by the state's fish and wildlife agencies. For more information, go to: http://dnr.wi.gov/org/land/er/swg/.

Wildlife Habitat Incentives Program (WHIP)

WHIP is a federal program administered by the Natural Resources Conservation Service (NRCS), with Wisconsin DNR Fisheries and Wildlife providing technical advice. WHIP provides 75% cost share for items proposed in a five or ten year contract. The maximum cost share per year is \$10,000. Cost sharing is available for wildlife planting, grass establishment, fencing, prescribed burning, farmstead shelterbelts, and wildlife practices that include nesting habitat, vegetation management, tree and shrub planting, creation of openings, and wildlife corridors. For more information, go to: <u>http://www.wi.nrcs.usda.gov/programs/whip.html</u>.

Wisconsin Forest Landowner Grant Program (WFLGP)

WFLGP is a state program administered by the Wisconsin DNR Division of Forestry. It provides \$1,250,000 annually for stewardship practices on private lands. A wide array of practices are eligible for cost sharing including management plan development, wetland restoration, tree planting, forest improvement, and prairie restoration. Up to 50% of the eligible costs can be refunded to the landowner upon completion of the work. The maximum cost share amount is currently set at \$10,000 per year. Landowner Grant applications are accepted continuously but processed only four times a year—February 1, May 1, August 1 and November 1. Applications are funded on the basis of priority. Plan development, afforestation, reforestation and timber stand improvement are top priorities while the remaining practices are secondary. For more information, go to: <u>http://dnr.wi.gov/forestry/private/financial/#costshare</u>.

70

APPENDIX D

More information

Grants are sometimes available for special purposes or community projects. See the following web sites for current announcements or opportunities.

- Midwest Invasive Plants Association
 <u>http://www.mipn.org/grants.html</u>
- Invasive Plants Association of Wisconsin <u>http://www.ipaw.org/funding/index.htm</u>
- All federal grants <u>http://www.grants.gov/</u>

Invasive Insects and Diseases:

Gypsy Moth Suppression Program

The Wisconsin DNR facilitates an aerial spray program to suppress gypsy moth outbreaks which is offered to landowners in WI through counties. Because this is a state organized program, the Wisconsin DNR can apply for federal cost sharing available for management of outbreaks of this invasive pest. Depending on availability of federal funds, the reimbursement may be up to 50% of the cost of the spray and its associated administrative work. The Wisconsin DNR passes through the federal cost share to the counties to offset their costs and for distribution to the communities and/or individuals who paid for the treatment. For more information, go to: <u>http://dnr.wi.gov/org/caer/cfa/lr/gypsy/moth.html</u>.

USDA Forest Service Wood Education and Resource Center (WERC)

WERC funds projects that create opportunities for sustained forest products production for primary and secondary hardwood industries located in the eastern hardwood forest region. Examples of proposals that would be given priority include: Develop technology and markets to address emergency issues including: 1) Phytosanitation of wood packaging materials, firewood and similar products to eliminate these pathways for the transport of insect and disease pests, and 2) development of markets for and utilization of unpredicted increases in volume of urban and rural wood due to incidents like new pest introductions (e.g. EAB). For more information, go to: <u>http://www.na.fs.fed.us/werc/grants.shtm</u>.

APPENDIX E: References

Bohlen, P.J., P.M. Groffman, T.J. Fahey, M.C. Fisk., E. Suárez, D.M. Pelletier, and R.T. Fahey. 2004. Earthworm invasion of forest ecosystems: ecosystem consequences of exotic earthworm invasion of north temperate forests. *Ecosystems*. 7(1):1-12.

Chornesky, E.A., A.M. Bartuska, G.H. Aplet, K.O. Britton, J. Cummings-Carlson, F.W. Davis, J. Eskow, D.R. Gordon, K.W. Gottschalk, R.A. Haack, A.J. Hansen, R.N. Mack, F.J. Rahel, M.A. Shannon, L.A. Wainger and T.B. Wigley. 2005. Science priorities for reducing the threat of invasive species to sustainable forestry. *BioScience*. 55(4):335-348.

Clark, J. ed. Invasive Plant Prevention In CIPM Invasive Plant Management Online Textbook. 2003. <u>http://www.weedcenter.org/textbook/10 prevention.html</u> (accessed October 2009).

Collier, M.H., J.L. Vankat and M. R. Hughes. 2002. Diminished plant richness and abundance below *Lonicera maackii*, an invasive shrub. *American Midland Naturalist*. 147(1):60-71.

Colorado Natural Areas Program. 2000. Creating an Integrated Weed Management Plan: A Handbook for Owners and Managers of Lands with Natural Values. Caring for the Land Series, Vol. IV. <u>http://parks.state.co.us/NaturalResources/CNAP/</u> <u>Publications/</u> (accessed October 2009).

Czarapata, E.J. 2005. An Illustrated Guide to Their Identification and Control. University of Wisconsin Press.

Madison, WI. *Executive Summary of the National Invasive Species Plan*. <u>http://www.invasivespeciesinfo.gov/council/nmp.shtml</u> (accessed October 2009).

Dictionary of Forestry. 1998. Helms, J. A. (ed.). Society of American Foresters, Bethesda, Maryland. 210 p.

Elzinga, C.L., D.W. Salzer, and J.W. Willoughby. 1998. *Measuring and Monitoring Plant Populations*. Technical Reference 1730-1. Bureau of Land Management, National Business Center, Denver Co.

Emery S.M. and Gross K.L. 2005. Effects of timing of prescribed fire on the demography of an invasive plant, *Centaurea maculosa* (spotted knapweed). *Journal of Applied Ecology*, 42:60–69.

Fire Effects Information System. USDA Forest Service <u>http://www.fs.fed.us/</u> <u>database/feis/</u> (accessed October 2009).

Frappier, B., R.T. Eckert, and T.D. Lee. 2003. Potential impacts of the invasive exotic shrub *Rhamnus frangula L*. (glossy buckthorn) on forests of southern New Hampshire. *Northeastern Naturalist*. 10(3):277-296.

Frappier, B., R.T. Eckert, and T.D. Lee. 2004. Experimental removal of the nonindigenous shrub *Rhamnus frangula L*. (glossy buckthorn): effects on native herbs and woody seedlings. *Northeastern Naturalist*. 11(3):333-342.

Gorchov, D.L., and D.E. Trissell. 2003. Competitive effects of the invasive shrub, *Lonicera maackii* (Rupr.) Herder (Caprifoliaceae), on the growth and survival of native tree seedlings. *Plant Ecology*. 166(1):13-24.

Heneghan, L., C. Rauschenberg, F. Fatemi, and M. Workman. 2004. European buckthorn (*Rhamnus cathartica*) and its effects on some ecosystem properties in an urban woodland. *Ecological Restoration*. 22(4):275-280.

Heneghan, L., F. Fatemi, L. Umek, K. Grady, K. Fagen and M. Workman. 2006. The invasive shrub European buckthorn (*Rhamnus cathartica*, *L*.) alters soil properties in Midwestern U.S. woodlands. *Applied Soil Ecology*. 32:142-148.

Hodkinson, D.J. and K. Thompson. 1997. Plant dispersal: the role of man. *Journal of Applied Ecology*. 34:1484-1496.

Hulme, P.E. 2006. Beyond control: wider implications for the management of biological invasions. *Journal of Applied Ecology*. 43:835-847.

Hutchinson, T.F. and J.L. Vankat. 1997. Invasibility and effects of Amur honeysuckle in southwestern Ohio forests. *Conservation Biology*. 11:1117-1124.

Kolar, C.S. and D.M. Lodge. 2001. Progress in invasion biology: predicting invaders. *Trends in Ecology & Evolution*. 16(4):199-204.

Leung, B., D.M. Lodge, D. Finnoff, J.F. Shogren, M.A. Lewis and G. Lamberti. 2002. An ounce of prevention or a pound of cure: bioeconomic risk analysis of invasive species. *Proceedings of the Royal Society – Biological Sciences*. 269:2407-2413.

Lodge, D.M., S. Williams, H.J. MacIsaac, K.R. Hayes, B. Leung, S. Reichard, R.N. Mack, P.B. Moyle, M. Smith, D.A. Andow, J.T. Carlton and A. McMichael. 2006. Biological invasions: recommendations for U.S. policy and management. *Ecological Applications*. 16(6):2035-2054.

Mack, R.N., D. Simberloff, W.M. Lonsdale, H. Evans, M. Clout, and F.A. Bazzaz. 2000. Biotic invasions: causes, epidemiology, global consequences, and control. *Ecological Applications*. 10(3):689-710.

Merriam, K.E., J. E. Keeley, and J.L. Beyers. 2006. Fuel Breaks Affect Nonnative Vegetation Distribution in Californian Plant Communities. Ecological Applications. (16)2:515-527.

National Invasive Species Council. 2001. *Meeting the Invasive Species Challenge: National Invasive Species Management Plan.* 80 pp. <u>http://www.invasivespeciesinfo.gov/docs/council/mpfinal.pdf</u> (accessed October 2009).

National Invasive Species Council. 2008. 2008-2012 National Invasive Species Management Plan. 35 pp. <u>http://www.invasivespeciesinfo.gov/council/mp2008.pdf</u> (accessed October 2009).

Radosevich, S. Plant Invasions and Their Management *In* CIPM Invasive Plant Management Online Textbook. <u>http://www.weedcenter.org/textbook/pdf_files/chapter3.pdf</u> (accessed October 2009).

Shea, K. and D. Kelly. 2004. Modeling for management of invasive species: musk thistle (*Carduus nutans*) in New Zealand. *Weed Technology*. 18:1338–1341.

Simberloff, D., I.M. Parker and P.N. Windle. 2005. Introduced species policy, management, and future research needs. *Frontiers in Ecology and the Environment*. 3(1):12-20.

Smith, L.L. 2005. *Invasive Exotic Plant Management Tutorial for Natural Lands Managers*. Mid-Atlantic Exotic Pest Plant Council, Inc. <u>http://www.dcnr.state.pa.us/</u> <u>Forestry/invasivetutorial/index.htm</u> (accessed October 2009).

Society for Ecological Restoration International Science & Policy Working Group. 2004. *The SER International Primer on Ecological Restoration*. www.ser.org & Tucson: Society for Ecological Restoration International.

Stinson K.A., Campbell S.A., Powell J.R., Wolfe B.E., Callaway R.M., et al. 2006. Invasive plant suppresses the growth of native tree seedlings by disrupting belowground mutualisms. *PLoS Biology*. 4(5):e140.

The Nature Conservancy Global Invasive Species Team Species Management Summaries (aka Element Stewardship Abstracts). <u>http://www.imapinvasives.org/</u> <u>GIST/ESA/index.html</u> (archived 1/09).

Ticehurst, M. and S. Finley. 1988. An urban forest integrated pest management program for gypsy moth: an example. *Journal of Arboriculture*. 14(7):172-175.

USDA Forest Service. 2001. *Guide to Noxious Weed Prevention Practices*. Version 1.0. <u>http://www.fs.fed.us/invasivespecies/prevention/index.shtml</u> (accessed October 2009).

Wilcove, D. S., D. Rothstein, J. Dubow, A. Phillips, and E. Loso. 1998. Quantifying threats to imperiled species in the United States. *Bioscience*. 48: 607-615.

Wisconsin DNR, Bureau of Forestry. *Multiple Benefits from Forest Management*. PUBL-FR-014 2002.

Wisconsin DNR, Bureau of Wildlife Management. On edge: Managing edge for wildlife. PUBL-WM-226.

Wisconsin DNR, Bureau of Wildlife Management. *To cut or not to cut: Managing your woodland for wildlife*. PUBL-WM-244.

Wisconsin DNR, Bureaus of Forestry and Wildlife Management. *Woody Cover for Wildlife*. PUBL-FR-066 90REV.

Wisconsin DNR, Division of Forestry. 2003. *Wisconsin Forest Management Guidelines*. PUB-FR-226 2003. <u>http://www.dnr.wi.gov/forestry/publications/Guidelines/toc.htm</u> (accessed October 2009).

Woods, K.D. 1993. Effects of invasion by *Lonicera tartarica* L. on herbs and tree seedlings in four New England forests. *American Midland Naturalist*. 130(1):62-74.

Worall, J. 2002. *Review of Systems for Early Detection and Rapid Response*. USDA Forest Service: *Forest Health Protection*. <u>http://www.invasivespeciesinfo.gov/toolkit/</u><u>detection.shtml</u> (accessed October 2009).

APPENDIX F: Glossary

Biological Control: The management of pests using other organisms, often natural predators.

Chemical Control: The application of a pesticide as the primary means of managing a pest.

Containment: Slowing the spread of an invasive species from a defined geographical area.

Control: To reduce the impact of a pest to a level necessary to meet site management goals.

Cultural Control: A planned series of treatments designed to change stand structure and composition to one that meets pest management goals.

Early Detection: An integrated system of active or passive surveillance to find new populations of invasive species, as early as possible while their population is low, when eradication and control are still feasible and less costly. It may be targeted at: a) areas where introductions are likely, such as access points and travel corridors, b) areas with high ecological value where impacts are likely to be significant, and c) vulnerable habitats or recently disturbed areas.

Impact: The cumulative net effect of a pest population on any or all forest resources.

Invasive Species: A species that is not native to the ecosystem under consideration whose introduction causes or is likely to cause economic or environmental harm or harm to human health.

Integrated Pest Management: To reduce the impact of destructive agents by the planned use of a variety of preventive, suppressive, or regulatory tactics and strategies that are ecologically and economically efficient and socially acceptable.

Inventory: A set of objective sampling methods designed to quantify the spatial distribution, composition, and rates of change to forest parameters within specified levels of precision for the purpose of management.

Manual Control: The deliberate management of pests using means such as handpulling, digging, flooding, mulching, burning, removal of alternate hosts, and manual destruction or removal of nests, egg masses or other life stages.

Mechanical Control: The deliberate management of pests by means such as hoeing, cutting, girdling, tilling, mowing, chopping, and constructing barriers using tools or machines.

76

APPENDIX F

Monitoring: The periodic inspection of post-activity sites to detect new invasions and evaluate the success of pest management plans and control measures.

Pest: An organism that is undesirable or detrimental to achieving management objectives.

Prevention: The prescriptions or strategies used to discourage the presence or spread of pests.

Propagule: Any reproductive structure or part of an organism that can grow independently of its parent source. In plants, this may be a fruit, seed, bud, tuber, root, stem with rooting structures, or shoot. In insects, this may be an egg, larva, pupa or adult. In diseases, this may be a spore, mycelial fragment (similar to roots), or a fruiting body.

Rapid Response: A systematic effort to contain, control, or eradicate invasive species while the infestation is still localized. It may be implemented in response to new introductions or to isolated infestations of a previously established species. Preliminary assessment and subsequent monitoring may be part of the response. It is most effective when based on a plan organized in advance so that the response is rapid and efficient.

Reforestation: The reestablishment of forest cover either naturally (e.g., natural seeding, coppice, root suckers) or artificially (e.g., direct seeding or planting).

Restoration: The process of assisting the recovery of an ecosystem that has been degraded, damaged, or destroyed.

Revegetation: The reestablishment and development of vegetation.

APPENDIX G: Species Lists/Factsheets for Highly Damaging Invasive Species

Go to http://council.wisconsinforestry.org/.

APPENDIX H: Species Recommended for Revegetation

Go to http://council.wisconsinforestry.org/.

APPENDIX I: Working List of Terrestrial Invasive Plant Species

Go to http://council.wisconsinforestry.org/.

APPENDIX J: List of BMPs

Go to http://council.wisconsinforestry.org/.

CREDITS AND ACKNOWLEDGEMENTS

This effort was supported by many affected stakeholders who understood the importance of and the need for forestry Best Management Practices for invasive species. We especially want to thank the Advisory Committee and Technical Team members and their organizations for dedicating their time, energy and resources to developing this manual and the BMPs within. Their commitment and support for the future of Wisconsin's forests is evident through their many months of hard work and their continued leadership and advocacy.

FUNDING FOR THE DEVELOPMENT OF THE BMPs WAS GENEROUSLY PROVIDED BY THE US FOREST SERVICE, NORTHEASTERN AREA STATE AND PRIVATE FORESTRY.

Photos/Illustrations

All photos by Wisconsin DNR unless otherwise noted.

Manual Cover

Background: Elizabeth Czarapata

Emerald ash borer: David Cappaert, Michigan State University, Bugwood.org

Page 10

Garlic mustard: J.Cardina

Page 18

Garlic mustard drawing: USDA-NRCS PLANTS Database / Britton, N.L., and A. Brown. 1913. An illustrated flora of the northern United States, Canada and the British Possessions, Vol. 2: 170.

Page 26

Tartarian honeysuckle drawing: USDA-NRCS PLANTS Database / Britton, N.L., and A. Brown. 1913. An illustrated flora of the northern United States, Canada and the British Possessions. Vol. 3: 282.

Page 42

Japanese knotweed drawing: USDA-NRCS PLANTS Database / Britton, N.L., and A. Brown, 1913, An illustrated flora of the northern United States, Canada and the British Possessions. Vol. 1: 676.

Page 51

Burned woodland: Kathie and Tom Brock, Pleasant Valley Conservancy

CONTRIBUTORS

Advisory Committee Members

Michael Anderson **BioLogic Environmental** Consulting LLC

Fred Clark Wisconsin Council on Forestry

Michael Demchik UW Stevens Point

Miles Falck Great Lakes Indian Fish & Wildlife Commission

Scott Koerner Wisconsin Professional Loggers Association

Dain Maddox Facilitator

Technical Team Members

Tim Beyer Wisconsin DNR Forestry

Fred Clark Wisconsin Council on Forestry

Jane Cummings-Carlson

Wisconsin DNR Forestry

Miles Falck Great Lakes Indian Fish & Wildlife Commission

Implementation Committee

Eunice Padley Wisconsin DNR Forestry

Linda Parker USDA Forest Service, Chequamegon-Nicolet National Forest

Wisconsin DNR Forestry Staff

Thomas Boos	
Sarah Herrick	

Todd Miller **Bryn Scriver** **Amy Staffen Bernadette Williams**

Design and Lavout

Bob Marshall Marshall Design, Middleton, WI bob@bobmarshalldesign.com

Wisconsin Consulting Foresters Association **Eugene Roark Robert Weihrouch** Wisconsin Woodland Natural Resources **Owners Association &** Conservation Service Invasive Plants Association

Sustainable Forestry

Initiative Statewide

Colette Matthews

USDA Forest Service,

Chequamegon-Nicolet

Association

Linda Parker

National Forest

Kim Quast

of WI

Jim Rodd

Wisconsin County Forests

Gary Wyckoff Plum Creek Timber

Darrell Zastrow Wisconsin DNR Forestry

Wisconsin DNR Wildlife

Wisconsin DNR Forestry

Burnett County Forest and

Management

Brian Lovd

Parks

Ralph Sheffer

Lisa Renier Thomas The Nature Conservancy

Peter Wagner Wisconsin Consulting Foresters Association

Todd Watson Plum Creek Timber